Print Survey Page 1 of 60

> Print Close

Annual Survey of Colleges 2009

Barry University (FL) 4023 **Contact Information** CDS A0. Name of person completing survey (Not for Publication) Name Information Prefix Middle Suffix First Last Shaunette Grant Title Director, Institutional Research Institutional Research Address Information Country United States Street/PO Box 11300 NE 2nd Avenue City Miami Shores State Zip Zip+4 Florida ∇ 33161 Phone Number (If international, enter country code) Country Code Area Code Number Extension City Code 305 8994888 Email address sgrant@mail.barry.edu Fax Number Area Code Number 305 8992990 Are your responses to the CDS posted for reference on your institution's Web site? Yes 🌀 No If yes, please provide the URL of the corresponding Web page: http://bucwis.barry.edu/ir/

Printed copies of your institution's Common Data Set may be mailed to:

The College Board **College Survey Department** 11911 Freedom Drive, Suite 300 Reston, VA 20190-5602

Print Survey Page 2 of 60

	Prefi		mation First	Middle	Last	Suffix		
			Shaunette		Grant			
	Title	or offic	ce		,			
			Institutional R	esearch				
	Instit	ution						
			versity					
	,		ormation					
	Cour							
	Unit	ed Sta	ates					
	Stree	et/PO I	Вох					
	1130	00 NE	Second Avenu	e				
	City							
		ni Sho	ores					
	State)		Zip	Zip+4	.		
	Flor			3316				
	, Phon	e Num	nber (If internati			'		
		ntry Co			Area C	ode Number	Extension	
					City Co			ſ
	Eov N	lumbe	.r		305	8994888		
			r Number					
	305		8992990					
	E-ma	ail	p					
			ail.barry.edu					
	Jogia							
reliminary Q	uesti	ons						
			ears of underg	raduate study	:			
	0	One y	year					
		Two y	years (lower div	vision, junior, d	community of	college)		
	0		years (upper di					
			e years	,				
	0							
	6	Four						
	0	Five y						
	0	Six ye	ears					
2 (CDS A5).	Degre	es off	ered by your in	stitution:				
	V	Certif	icate					
		Diploi	ma					
		Assoc						
		Trans						
		Termi						
		I GIIII	ıııdı					

https://sdc.collegeboard.com/sdc/ef/printview.do?surveyId=130922&orgId=4023&forward... 2/18/2009

Mailing Address

Print Survey Page 4 of 60

Country	
United States	
Street/PO Box	_
11300 NE Second Avenue	
City	
Miami Shores	
State Zip	Zip+4
Florida 33161	6695
Street Address (if different)	
Country United States	V
Street/PO Box	1
11300 NE Second Avenue	
City	
Miami Shores	
State Zip	Zip+4
Florida 33161	6695
WWW Home Page Address	×
www.barry.edu	
Main Phone Number (If international, enter	er country code)
Country Code	Area Code Number Extension
	City Code
	305 8993000
Admissions Phone Number	
Area Code Number Extension	
305 8993100	
Admissions Toll-Free Number	
Area Code Number Extension	
800 6952279	
Admissions Fax Number Area Code Number	
Area Code Number	
205	
305 8992971	
305 8992971 Admissions Office Mailing Address	
Admissions Office Mailing Address	
Admissions Office Mailing Address Country	
Admissions Office Mailing Address Country United States	
Admissions Office Mailing Address Country United States Street/PO Box 1	
Admissions Office Mailing Address Country United States Street/PO Box 1 11300 Northeast Second Avenue	
Admissions Office Mailing Address Country United States Street/PO Box 1 11300 Northeast Second Avenue	

Print Survey Page 5 of 60

	Miami Shores
	State Zip Zip+4
	Florida 33161 6695
	Admissions E-mail Address
	admissions@mail.barry.edu
	If there is a separate URL for your school's online application, please specify:
	www.barry.edu/admissionsFinancialAid/undergraduate/admissions/applyNow.h
	[The College Board will link to this form from your College Search profile.]
	If there is a separate URL for your school's online inquiry or request information form, please specify:
	[The College Board will link to this form from your College Search profile.]
	If you have a mailing address other than the above to which applications should be sent, please provide: Country
	lacksquare
	Street/PO Box 1
	Street/PO Box 2
	City
	State Zip Zip+4
	Region/Province Postal Code
A1.1.	College nickname (e.g., LSU, Penn State, Pitt):
	BU
A1.2.	College team name (e.g., Blue Devils, Bulldogs, Panthers):
	Buccaneers
A1.3.	If your institution has a student newspaper, what is its name?
	Buccaneer
	If the publication has a URL, please supply it here:
CDS A2.	Source of institutional control (check one only):
	Public
	Private (Nonprofit)
	Proprietary
000.11	
CDS A3.	Classify your undergraduate institution:

Coeducational College

Print Survey Page 6 of 60

		Men's College
	0	Women's College
A3.1.	Chec	k the one response that best describes the location of your institution:
	0	Very large city (over 500,000)
	0	Large city (250,000 - 499,999)
	0	Small city (50,000 - 249,999)
	6	Large town (10,000 - 49,999)
	0	Small town (2,500 - 9,999)
	0	Rural community (under 2,500)
A3.2.	Place	your institution geographically; give mileage from nearest large city or town.
	14	miles from Fort Lauderdale, 7 miles from Miami.
A3.3.	Camp	ous environment:
	0	Urban
	6	Suburban
	0	Rural
CDS A4.	Acad	emic year calendar:
	6	Semester
	0	Quarter
	0	Trimester
	0	4-1-4
	0	Continuous
	0	Differs by program
	Othe	or (specify):
A4.2.	Sumr	ner offerings
		Extensive undergraduate courses available
	~	Limited undergraduate courses available
A4.3.	Exter	ded class availability
	~	Extensive evening or early morning classes at the undergraduate level (evenings after 6:00 PM)
	~	Saturday classes available at the undergraduate level
A6.	For 2	year colleges: Can one complete bachelor's degree programs on campus
	Yes	
	No	
A7.	First	Professional Degrees (if no First Professional degrees, skip to A8)
		Dentistry
		Medicine, M.D.
		Optometry, O.D.

Print Survey Page 7 of 60

		Osteopathic Medicine, D.O.
		Pharmacy
	~	Podiatry, D.P.M.
		Veterinary Medicine, D.V.M.
		Chiropractic, D.C.
	~	Law, J.D.
	~	Theological Professions
		Rabbinical Professions
A8.	Religi	ious affiliation, if any:
	Relig	ious affiliation, if different from above:
A9.	Chec	k the responses that best describe your institution; choose no more than two.
		Agricultural College
		Bible College
		Branch Campus
		Career College
		College of Business
		College of Engineering
		College of Health Sciences
		College of Music
		College of Nursing
		College of Performing Arts
		College of Pharmacy
		College of Visual Arts
		Community College
		Culinary School
		Junior College
		Liberal Arts College/College of Arts and Sciences
		Maritime College
		Military College
		Rabbinical College
		School of Mortuary Science
		Seminary College
		Teachers College/College of Education
		Technical College
	~	University

Print Survey Page 8 of 60

	Virtual (no physical campus)	
	Free response:	
A9.1.	Optional	
Δ10 Ι	List any unique facilities available to undergraduate students at your institution (e.g., college-operated	museui
	observatories, accelerators, nature preserves or other unusual facilities).	mascai
		▲
	observatories, accelerators, nature preserves or other unusual facilities). human performance laboratory, athletic training room, cell biology/biotechnology lab, classroom of tomorrow, photography facilities, lighting studio, dark room, imaging lab, performing arts center,	A V

B. Enrollment and Persistence

CDS B1. **Institutional Enrollment - Men and Women.** Provide numbers of students for each of the following categories as of the institution's official fall reporting date or as of October 15, 2008.

	FULL-TIME		PART	-TIME	
	Male	Female	Male	Female	
Undergraduates					
Degree-seeking, first-time freshmen	184	400	1	1	
Other first-year, degree-seeking	330	769	94	190	
All other degree-seeking	742	1651	211	390	
Total degree-seeking	1256	2820	306	581	
All other undergraduates enrolled in credit courses	9	2	29	47	
Total undergraduates	1265	2822	335	628	
First-professional					
First-time, first-professional students	189	132	3	1	
All other first-professionals	335	308	12	11	
Total first-professional	524	440	15	12	
Graduate					
Degree-seeking, first-time	125	265	79	258	
All other degree-seeking	164	467	322	826	
All other graduates enrolled in credit courses	1	2	9	22	
Total graduate	290	734	410	1106	
Total all undergraduates: 5050					
Total all graduate and professional students: 353	1				
Total full-time undergraduate degree-seeking stude	ents: 4076				

Print Survey Page 9 of 60

Total of all undergraduate degree-seeking students: 4963 CDS B2. Enrollment by Racial/Ethnic Category. Provide numbers of undergraduate students for each of the following categories as of the institution's official fall reporting date or as of October 15, 2008. Include international students only in the category "Nonresident aliens." Complete the "Total Undergraduates" column only if you cannot provide data for the first two columns. Degree-Seeking, First- Degree-Seeking Undergraduates Total Undergraduates (both Time First-Year (include first-time, first-year) degree- and non-degree seeking) Nonresident aliens 40 254 259 Black, non-Hispanic 176 1016 1021 American Indian or 10 10 Alaska Native Asian or Pacific 70 73 Islander Hispanic 192 1376 1380 White, non-Hispanic 1111 933 947 Race/ethnicity 58 1304 1360 unknown Total 586 4963 5050 B2.1. Nonresident alien graduate and first professional enrollment Graduates First-Professional Nonresident aliens 121 B2.2. What percentage of degree-seeking students are enrolled in the following programs? (Estimates are acceptable.) Transfer (University parallel) Vocational/technical What percentage of enrolled students have already obtained an associate degree: B2.3. What percentage of enrolled students have already obtained a bachelor's degree or higher? (Estimates are acceptable.) Persistence CDS B3. Number of degrees awarded by your institution from July 1, 2007, to June 30, 2008: Certificate/diploma 2486 Associate degrees Bachelor's degrees 1311 Postbachelor's certificates Master's degrees 864 Post-master's certificates **Doctoral degrees** 185 First professional degrees 87 First professional certificates (The next question is CDS B11.)

Print Survey Page 10 of 60

Graduation Rates

The following items correspond to data elements collected by the IPEDS Web-based Data Collection System's Graduation Rate Survey (GRS). For complete instructions and definitions of data elements, see the IPEDS GRS instructions and glossary on the 2008 Web-based survey. Please provide data for the Fall 2002 cohort if available. If n available, provide data for the Fall 2001 cohort.

Report for the cohort of full-time first-time bachelor's (or equivalent) degree-seeking undergraduate students who entered in Fall 2002. Include in the cohort those who entered your institution during the summer term preceding Fall 2002.

	2002.
CDS B11.	Six-year graduation rate for 2002 cohort:
	Six-year graduation rate for 2001 cohort:
	39
	Retention Rates
	Report for the cohort of all full-time, first-time bachelor's (or equivalent) degree-seeking undergraduate students who entered in Fall 2007 (or the preceding summer term). The initial cohort may be adjusted for students who departed for the following reasons: death, permanently disabled, service in the armed forces, foreign aid service of the federal government or official church missions. No other adjustments to the initial cohort should be made.
CDS B22.	For the cohort of all full-time bachelor's (or equivalent) degree-seeking undergraduate students who entered your institution as freshmen in Fall 2007 (or the preceding summer term), what percentage was enrolled at your institution of the date your institution calculates its official enrollment in Fall 2008?
B24.	What percentage of freshmen who enrolled in Fall 2007 completed the academic year in good standing? ("Good standing" is defined by individual institutions according to their own standards.)
B26.	What percentage of graduates of 2-year transfer programs typically enter 4-year programs?
R28	Percentage of graduates of 4-year programs who typically continue their education within one year of receiving their
D20.	bachelor's degrees.
	Percent who enter law school
	Percent who enter medical school
	Percent who enter MBA programs
	Percent who enter other graduate or professional programs
	Percent who enter graduate or professional programs (total)
C. Freshman	
C	Director of Admission
0.	Prefix First Middle Last Suffix
	Magda Josefina Castineyra
	Title
	Director of Undergraduate Admissions
	Phone Number
	Area Code Number Extension
	305 8993045

Print Survey Page 11 of 60

E-mail

MCastineyra@mail.barry.edu
First-Time, First-Year (Freshman) Admission CDS C1. First-time, first-year (freshman) students: Provide the number of degree-seeking first-time, first-year students who applied, were admitted, and enrolled (full- or part-time) in Fall 2008. Include early decision, early action, and students who began studies during summer in this cohort. Applicants should include only those students who fulfilled the requirements for consideration for admission (i.e., who completed actionable applications) and who have been notified of one of the following actions: admission, nonadmission, placement on waiting list, or application withdrawn (by applicant or institution). Admitted applicants should include wait-listed students who were subsequently offered admission.
Total first-time, first-year (freshman) men who applied 1241 Total first-time, first-year (freshman) women who applied 2419
Total first-time, first-year (freshman) men admitted 747 Total first-time, first-year (freshman) women admitted 1504
Total full-time, first-time, first-year (freshman) men who enrolled 184 Total part-time, first-time, first-year (freshman) men who enrolled 1
Total full-time, first-time, first-year (freshman) women who enrolled Total part-time, first-time, first-year (freshman) women who enrolled
Total first-time, first-year (degree-seeking) applied 3660 Total first-time, first-year (degree-seeking) admitted 2251 Total first-time, first-year (degree-seeking) enrolled 586
CDS C2. Freshman wait-listed students (students who met admission requirements but whose final admission was contingent o space availability). Do you have a policy of placing students on a waiting list? Yes No If yes, please answer the questions below for Fall 2008 admissions: Number of qualified applicants offered a place on waiting list Number accepting a place on the waiting list

Print Survey Page 12 of 60

		Number of wait listed students	admitted
	ls voi	Number of wait-listed students ur waiting list ranked?	aumited
	Yes		
	No	0	
		s, do you release that information to stu	tents?
	Yes		161110 :
	No	0	
		ou release that information to school co	unselors?
	Yes		21001010
	No		
Admission R	equire	ements	
CDS C3.	High	school completion requirement.	
	•	, ,	gh school completion requirement for degree-seeking entering students
	6	High school diploma is required and G	ED is accepted
	0	High school diploma is required and G	ED is not accepted
	0	High school diploma or equivalent is r	ot required
C3.1.		ate any special admission requirements cants:	for home-schooled applicants that are in addition to those required of all
	~	Statement describing home school str	ucture and mission
	-	Transcript / record of courses and gra	des
	~	State high school equivalency certification	te
		Interview	
		Letter of recommendation from persor	other than parent
	If yo	•	licies for home-schooled applicants, please describe here:
	Aca	<u> </u>	ny traditional high school work, SAT/ACT, copy of home
CDS C4.	Does	s your institution require or recommend	a general college preparatory program for degree-seeking students?
	0	Require	
	0	Recommend	
	0	Neither require nor recommend	
CDS C5.	cours	se units required and/or recommended	and/or recommended. Specify the distribution of academic high school fall or most degree-seeking students using Carnegie units (one unit you use a different system for calculating units, please convert.
	- .		uired Units recommended
		al Academic 13	16
	Engl	lish	4
	Math	h	3
	Scie	ence	3
	Of	f these, units that must be lab	
	Fore	eign Language	

Print Survey Page 13 of 60

	Social Studies		3			
	History					
	Computer Science					
	Visual/Performing Arts					
	Academic Elective					
	Other (specify):					
	For nursing program, 1 chemistry programs, 2 laboratory science in mathematics program, 4 mathematic chemistry program, 3 mathematic	cluding biology atics including	y and chemist algebra, geor	ry, 3.5 mathemation metry, trigonometr	cs required. For	△
i	Please use the following lines to winstitution has an open admission porograms, explain those qualification	oolicy but has s				
	Test scores and school record in certain majors.	nportant. Highe	er test score, (GPA, and course i	equirements for	

CDS C7. Relative importance of each of the following academic and nonacademic factors in your first-time, first-year, degree-seeking (freshman) admission decisions.

	Very Important	Important	Considered	Not consider
Academic Rigor of secondary school record	•	0	0	0
Class Rank	0	0	0	6
Academic GPA	6	0	0	0
Recommendations	0	0	0	6
Standardized Test Scores	0	6	0	0
Application Essay	0	0	0	•
Nonacademic				
Interview		6	0	0
Extracurricular Activities	0	0	6	0
Talent/Ability	0	6	0	0
Character/Personal Qualities	0	0	0	•
First generation	0	0	0	•
Alumni/ae Relation	0	0	0	6
Geographical Residence	0	0	0	6
State Residency	0	0	0	6
Religious Affiliation or Commitment	0	0	0	6
Racial/ethnic status	0	0	0	6
Volunteer Work	0	0	6	0
Work Experience	0	0	6	0
Level of applicant's interest	0	0	0	6

C7.1. Indicate your admission policies on interviews, auditions, portfolios and essays:

Interviews required

Print Survey Page 14 of 60

		Essay or personal statement required								
	Other:									
	Interviews highly recommended.									
C7.2.	Descr	ribe any special admission requi	rements	s or procedu	ures for stu	dents with learning disa	bilities:			
	Stu	dents must apply directly to com	prehen	sive service	program.		<u></u>			
SAT and ACT	Polic	cies								
CDS C8.	Entra	nce exams								
		nes your institution make use of Sidegree-seeking applicants?	SAT, AC	CT, or SAT	Subject Te	st scores in admission	decisions for first-time, first-			
	Yes	6								
	No	0								
	If yes	, place check marks in the appro	priate l	boxes below	v to reflect	your institution's policies	s for use in admission for			
			Require	e Recomme	nd Require	e for Some Consider if S	Submitted			
	SAT	or ACT	V							
	ACT	only								
	SAT	only								
	SAT	and SAT Subject Tests or ACT								
	SAT	Subject Tests								
	applic	our institution will make use of the cants for Fall 2010 , please indicate used in the admissions proces	ate which	in admissi ch ONE of th	on decisio ne following	ns for first-time, first-yea g applies (regardless of	ar, degree-seeking whether the writing score			
		ACT with Writing component re								
	0	ACT with Writing component re	comme	ended						
	6	ACT with or without Writing con	nponen	t accepted						
	C. Inc	dicate how your institution will us		AT or ACT SAT essay	-	-	apply:			
	For a	admission			ACT 6334	у				
	For p	placement								
	For a	advising								
		ace of an application essay								
	-	validity check on the application	essav							
		ollege policy as of now	,							
		using essay component								
	INOL	Joing Goody Component								

D. In addition, does your institution use applicants' test scores for academic advising?

	Yes	⑥
	No	
	E. La	atest date by which SAT or ACT scores must be received for fall-term admission? (MM/DD) 08/09
	Late	st date by which SAT Subject Test scores must be received for fall-term admission? (MM/DD)
		necessary, use this space to clarify your test policies (e.g., if tests are recommended for some students or if tests ot required of some students)
	G. Pl	ease indicate which tests your institution uses for placement: SAT
	Įv.	ACT
	 	
		SAT Subject Tests
		AP
		CLEP
	/	Institutional exam
		State exam
	If Sta	ate exam is selected above, please specify:
C8.1.	The F y Mat	uerto Rico colleges/universities only: Prueba de Evaluacion y Admision Universitaria (the PAA and the Pruebas de Aprovechamiento en Ingles, Espancematicas) is required of applicants to the freshman class. If you require or accept the SAT Reasoning Test or AC olications from the U.S. mainland, indicate in the free response below (C 8.3).
	Yes	
	No	⑥
	(The	next question is C8.3)
C8.3.	`	essary, explain or provide additional information about your admissions policies:
Freshman Pr	ofile	
Provide perce	ntages	s for ALL enrolled, degree-seeking, full-time and part-time, first-time, first-year (freshman) students enrolleng students who began studies during summer, international students/nonresident aliens, and students admitted gements.
CDS C9.	stand seeki critica not co	ent and number of first-time, first-year (freshman) students enrolled in Fall 2008 who submitted national dardized (SAT/ACT) test scores. Include information for ALL enrolled, first-time, first-year (freshman) degreeing students who submitted test scores. Do not include partial test scores (e.g., mathematics scores but not all reading for a category of students) or combine other standardized test results (such as TOEFL) in this item. Do convert SAT scores to ACT scores and vice versa. The 25th percentile is the score that 25 percent scored at or 75th percentile score is the one that 25 percent scored at or above.

Percent submitting SAT scores 78

Percent submitting ACT scores 39

Print Survey Page 16 of 60

		25th Percentile	75th Percentile
	SAT Critical Reading	440	520
	SAT Math	420	520
	SAT Writing		
	ACT Composite	18	22
		rst-year (freshm Reading SAT M	nan) students with scores in each range: Math SAT Writing
	700-800 1	Treating OAT IV	The state of the s
	600-699 4	4	
	500-599 32	31	
	400-499 55	55	
	300-399 8	10	
	200-299		
	Total 100%	100%	100%
	ACT Compos	site ACT Englisl	h ACT Math
	30-36	1	
	24-29 7	15	13
	18-23 69	55	46
	12-17 24	27	42
	6-11	3	
	Below 6		
	Total 100%	100%	100%
CDS C10.	Percent of all degree-seach of the following rainformation.)	seeking, first-tim anges. (Report i	e, first-year (freshman) enrolled students who had high school class rank within information for those students from whom you collected high school rank
	Percent	in top tenth of h	nigh school graduating class
	Percent	in top quarter o	of high school graduating class
	100 Percent	in top half of hig	gh school graduating class
	Percent	in bottom half o	of high school graduating class
	Percent	in bottom quart	er of high school graduating class
	Percent	of total first-time	e, first-year (freshman) students who submitted high school class rank
CDS C11.		of the following r	g, first-time, first-year (freshman) students who had high school grade-point ranges (using 4.0 scale); report information only for those students from whom
	12 Percent	who had GPA o	f 3.75 and higher
	14 Percent	who had GPA b	etween 3.50 and 3.74
	15 Percent	who had GPA b	etween 3.25 and 3.49
	21 Percent	who had GPA b	etween 3.00 and 3.24

Print Survey Page 17 of 60

	Percent who had GPA between 2.50 and 2.99
	9 Percent who had GPA between 2.0 and 2.49
	Percent who had GPA between 1.0 and 1.99
	Percent who had GPA below 1.0
Admission P	(The next question is CDS C13.) olicies and Procedures: Fall 2010
CDS C13.	Application fee
	Does your institution have an application fee?
	Yes 6
	No 6
	Amount of application fee \$ 30
	Can it be waived for applicants with financial need?
	Yes C
	No 6
	If you have an application fee and an online application option, indicate policy for students who apply online Same fee
	C Free
	© Reduced
	Can online application fee be waived for applicants with financial need?
	Yes C
	No 6
C13.1.	If the fee is different for out-of-state applicants, please indicate the fee here
	\$
C13.2.	Indicate alternative formats in which your institution's application is available:
	Online through college's own Web site
	If your institution's application can be accessed online, indicate policy for submission of the application Online submission accepted
	Online submission required
	Paper application required
CDS C14.	Application closing date Does your institution have an application closing date? Yes
	No 🌀
	Application closing date (fall) (MM/DD)
	Priority date (MM/DD)
C14.1.	Application closing date (if any) is:
	receipt date

Print Survey Page 18 of 60

	postmark date
CDS C16.	(The next question is CDS C16.) Notification to applicants of admission decision sent (fill in one only) On a rolling basis Yes No
	Beginning date (MM/DD) 09/08
	By date (MM/DD) Other:
CDS C17.	Reply policy for admitted applicants (fill in one only)
	Must reply by date (MM/DD)
	No set date Yes
	No C
	Must reply by May 1 (CRDA) or within
	weeks if notified thereafter
	Other
	Deadline for housing deposit: MM/DD
	Amount of housing deposit \$ 200
	Refundable if student does not enroll?
	Yes, in full
	Yes, in part O
C47.4	
C17.1.	Check here if your institution observes the terms of the Candidates Reply Date Agreement (CRDA).
CDS C18.	Deferred admission: Does your institution allow students to postpone enrollment after admission?
	Yes
	No C
CDS C19.	Early Admission of high school students: Does your institution allow high school students to enroll as full-time, first year (freshman) students one year or more before high school graduation?
	Yes 🍙
	No C
C20.	If necessary, explain or qualify your fall term application procedures:
	Students are allowed to postpone enrollment after admissions for up to 1 year.

Print Survey Page 19 of 60

Early Decision and Early Action Plans

CDS C21.	Early decision: Does your institution offer an early decision plan (an admission plan that permits students to apply an be notified of an admission decision well in advance of the regular notification date and that asks students to commit to attending if accepted) for first-time, first-year (freshman) applicants for fall enrollment?
	Yes C
	No 🍙
	If "yes", please complete the following:
	First or only early decision plan closing date (MM/DD)
	First or only early decision plan notification date (MM/DD)
	Other early decision plan closing date (MM/DD)
	Other early decision plan notification date (MM/DD)
	For the Fall 2008 entering class:
	Number of early decision applications received by your institution
	Number of applicants admitted under early decision plan
	Please provide additional details about your early decision plan, if necessary:
CDS C22.	Early action: Do you have a nonbinding early action plan whereby students are notified of an admission decision well in advance of the regular notification date but do not have to commit to attending your college?
	Yes C
	No 🌀
	If yes, please complete the following:
	Early action closing date (MM/DD)
	Early action notification date (MM/DD)
	Is your early action plan a "restrictive" plan under which you limit students from applying to other early plans?
	Yes o
	No C
C22.1.	Early action applications for Fall 2008
	Number of early action applications received by your institution
	Number of applicants admitted under early action plan
	Number of applicants enrolled under early action plan
	(The next question is C24.0)
International	Admission International Admission Policies
C24.0.	Contact Information
	Prefix First Middle Last Suffix
	Angela Scott
	Office students should contact
	Division of Enrollment Management
	Phone Number
	I NONO MANDOI

Print Survey Page 20 of 60

	Area Code Number Extensio	n				
	305 8993666					
	Fax Number					
	Area Code Number					
	305 8992971					
	E-mail					
	ascott@mail.barry.edu					
C24.	Do you want your institution listed in th listing.	e Colle	ge Board's In	ternational	Student Handbook? There is	s no charge for this
	Yes 🌀					
	No C					
C25.	SAT/ACT policies for undergraduate in	iternatio	onal students			
	F	Require	Recommend	Require fo	r Some Consider if Submitte	ed
	SAT or ACT		<u> </u>			
	ACT only					
	SAT only					
	SAT and SAT Subject Tests or ACT					
	SAT Subject Tests					
C26.	Is TOEFL generally required of nonres	ident al	lien applicants	s?		
	Yes 🍙					
	No o					
C27	What is the minimum score you require	e for un	conditional ad	dmission?		
02	TOEFL - Paper (Range					
			,			
			130)			
	Internet-based Test (Ra					
	What is the average score of accepted Paper	applic	ants?			
	Computer					
		0.4	100)			
	Internet-based Test (Ra	nge U-1	120)			
C28.	Is conditional academic admission offer course work in their first term?	ered to	applicants wh	ose English	skills will not permit them to	pursue academic
	Conditional admission based on	Englisl	h language pr	oficiency.		
C29.	Application fee for undergraduate inter	nationa	al students:			
	\$ 30					
C30.	Fall 2010 application closing date for u	ındergra	aduate interna	ational stude	ents:	
	MM/DD					
	Check here if the application dea	adline is	s in the calend	dar year pri	or to year of entry (that is, in	2009)
	No closing date					
C31	Indicate the maximum number of credi	to that	intornational :	ındorarodu	ata atudanta may taka during	a all summor

C31. Indicate the maximum number of credits that international undergraduate students may take during all summer sessions in a single academic year: Print Survey Page 21 of 60

12										
(The	next question is C33.)									
C33. List s	List services available to international students									
~										
✓	_									
~	_									
~	ESL Program ON CAMPUS fo	or international	students							
Adult Student Adn	nission Policies									
C34. Test	policies for adult students (chec	k all that apply	'):							
	Test policies are the same as	described in q	uestion C8.							
~	SAT/ACT test scores are not r	equired.								
	SAT/ACT test scores not requi	ired if applican	t is over							
21	years of age.									
	SAT/ACT test scores not requi	ired if applican	t is out of high scho	ool						
	years or more									
) Othe	er test policies for adult students	S :								
	r toot policies for addit staderite	,. 								
D. Transfer Admiss CDS D2. Provi 2008	de the number of students who	applied, were	admitted, and enrol	led as degree-seeking	g transfer stude	nts in Fall				
	Applicants Admitted applica	ants Enrolled a	pplicants							
Tota	2338 1526	841								
Application for Ad	mission									
CDS D3. Indica	ate terms for which transfers ma	ay enroll:								
~	Fall									
<u> </u>	Winter									
✓	Spring									
<u>~</u>	Summer									
CDS D4. Must	a transfer applicant have a min	imum number	of credits or else ap	pply as an entering fre	shman?					
Yes	6									
No	C									
If ye	s, what is the minimum number	of credits? 12	2							
	k all items required of transfer s									
		Required of All	Recommended of All	Recommended of Some	Required of Some	Not required				

Print Survey Page 22 of 60

	High School Transcript				✓				
	College Transcript(s)	<u> </u>							
	Essay or Personal Statement					V			
	Interview					✓			
	Standardized Test Scores					<u> </u>			
	Statement of Good Standing from Prior Institution(s)					\checkmark			
CDS D6.	If minimum high school grade point av	erage is requ	uired of transfer app	licants, specify (on a	1.0 scale):				
CDS D7.	If a minimum college grade point aver	age is require	ed of transfer applic	ants, specify (on a 4.0	scale):				
	2								
CDS D9.	(The next question is CDS D9.) List application priority, closing, notific on a continuous or rolling basis, place				If applications a	re reviewe			
	on a continuous or rolling basis, place a check mark in the "Rolling admission" column. Priority date Closing date Notification date Reply date Rolling admission (MM/DD) (MM/DD) (MM/DD) Fall								
CDS D10.	Does an open admission policy, if rep	orted, apply t	o transfer students?	•					
	Yes C								
	No 🌀								
CDS D11.	Describe additional requirements for t	ransfer admi	ssion, if applicable:						
					$\overline{\mathbf{v}}$				
	Townston One did Bullions								
CDS D12.	Transfer Credit Policies Report the lowest grade earned for an	y course tha	t may be transferred	I for credit (use a 4.0 s	scale):				
	2	•	•	`	,				
CDS D13.	Maximum number of credits or course	s that mav b	e transferred from a	two-vear institution:					
	64			,					
CDS D14	Maximum number of credits or course	s that may h	e transferred from a	four-year institution:					
000 014.	90	S that may b	e transierred from a	Tour year matitution.					
CDC D45									
CDS D15.	Minimum number of credits that transf	er students r	nust complete at yo	ur institution to earn a	n associate deg	ree:			
			_						
CDS D16.	Minimum number of credits that transf	er students r	nust complete at yo	ur institution to earn a	bachelor's degr	ee:			
	30								
CDS D17.	Describe other transfer credit policies:								
	Credits transfer from regionally accr course work not transferable.	edited institu	tions. Development	al, preparatory, or voc	ational				

Institutions To Which/From Which Students Transfer

Print Survey Page 23 of 60

D18. To which institutions did most of your students transfer last year? (List no more than 5.)
D19. Transfer students entered your institution last year from which 2-year institutions? (List no more than 5.)
Miami-Dade College, Broward Community College, Palm Beach Community College
Special Services D20. What special services does your institution offer to students transferring INTO your institution:
Adviser
Orientation
Re-entry adviser
Pre-admission transcript evaluation (determination of what courses will transfer)
What special services does your institution offer to students transferring OUT OF your institution: Transfer center
Transfer adviser
College fairs/transfer recruitment on campus
D21. Transfer students accepted at the following levels:
First-semester freshman
Second-semester freshman
Sophomore
Junior
Senior
D22. Percentage of transfer students entering your institution in Fall 2008 at the following levels:
% Entered as first-semester freshmen
% Entered as second-semester freshmen
% Entered as sophomores
% Entered as juniors
% Entered as seniors
D23. Percentage of transfer students entering your institution in Fall 2008 from 2-year and 4-year programs:
% transferred from 2-year programs
% transferred from 4-year programs
D24. If you have formal articulation programs with other institutions, indicate the names of the institutions. (A formal articulation program is an agreement between two educational institutions, stating specific policies relating to transfer and recognition of academic achievement in order to facilitate the successful transfer of students without duplication of learning.)
Agreements with Florida community colleges.

E. Academic Offerings and Policies

Print Survey Page 24 of 60

DDS E1. S	peci lossa	al Study Options: Identify those programs available at your institution. Refer to the Common Data Set (CDS) ary for definitions.
	✓	Accelerated program
		Cooperative education program
		Cross-registration Cross-registration
		Distance learning
	<u> </u>	Double major
		Dual enrollment
	V	English as a Second Language
		Exchange student program (domestic)
		External degree program
	✓	Honors program
		Independent study
	V	Internships
		Liberal arts/career combination
		Student-designed major
	V	Study abroad
	V	Teacher certification program
		Weekend college
(Othe	r (specify):
ļ		
E1.1. O	ther	off-campus study options.
		New York semester
		Semester at sea
		United Nations semester
		Urban semester
		Washington semester
E1.2. D	o yo	u offer GED preparation?
١	Yes	0
١	Vo	0
		ou a GED test center?
	Yes No	
E1.3. If	you ot in	have formal partnerships with national corporations, local businesses, or high schools describe them briefly (doclude dual enrollment or outreach programs here):
		▼
E1.4. D	o yo	u offer license preparation in the following areas?

https://sdc.collegeboard.com/sdc/ef/printview.do?surveyId=130922&orgId=4023&forward... 2/18/2009

Print Survey Page 25 of 60

		Preparation on carr	npus Exam given o	on campus	
	Aviation				
	Dental hygiene				
	Nursing				
	Occupational Therapy				
	Paramedic				
	Physical Therapy				
	Radiology				
	Real Estate				
E1.5.	Do you have a separate offerings?	undergraduate hor	nors college with c	lifferent admission requirements a	nd different academic
	Yes C				
	No C				
	If so, please describe be academic program.	riefly the admission	requirements, the	number of freshmen admitted (in	general) and the
]				
	(The next question is E1	1.7)			
E1.7.	Programs leading to cor				
	Dentistry (DDS or DMD		_	In conjunction with another institut	ion
	Osteopathic Medicine (_	_	
	Pharmacy (D.Pharm)		_	_	
	Podiatry			_	
	Master of Business Adı	ministration (MBA)	<u>~</u>	_	
	Medicine (MD)			_	
	Master of Fine Arts (MF	-A)			
	Law (JD or LL.B)	,			
	Optometry (OD)				
	Veterinary Medicine (D	VM)			
	Accounting		▽		
	Architecture				
	Chemistry				
	Education				
	Engineering				
	Environmental Studies			_	
	Forestry				
	Mathematics		П		

Nursing

Print Survey Page 26 of 60

		<u> </u>		
Occi	upational Therapy			
Phys	sical Therapy			
Psyc	chology		П	
Soci	al Work	$\overline{\lor}$	П	
E1.8. <u>Coop</u>	perative Education (co-op) Program:			
	ate whether co-op program is available	e in:		
0	All areas of study			
0	Some areas of study			
If a c	o-op program is available in only some Agriculture	areas of study, pl	lease check each such area in the list bel	ow:
	Architecture			
	Biological/life sciences			
	Business/marketing			
	Communications/communication tech	nologies		
	Computer/information sciences			
	Criminal justice/protective services			
	Engineering/engineering technologies	3		
	Family & consumer sciences			
	Health professions and related science	ces		
	Natural resources/environmental scie	nces		
	Parks and recreation			
	Personal and culinary services			
	Physical sciences			
	Public administration/social work			
	Psychology			
	Trade and industry			
	Visual and performing arts			
	Other			
If "O	ther" selected above, please specify:			
				~
	next question is E3)			
Academic Support E3. Identi	r Services ify the academic support services offer	ed to students.		
✓	Writing center			
▽	Learning center			
<u>~</u>	Tutoring			
	Remedial instruction			

Print Survey Page 27 of 60

	~		
		Pre-admission summer program	
	V	Reduced course load	
	~	Study skills assistance	
E3.1.		cademic support services available:	
	Even Yes	ings (after 6:00PM)	
	No		
	Week	rends	
	Yes		
	No		
E4.	If you	wish, describe other characteristics of your academic offerings and policies.	
			$\overline{}$
E5.	Comp	outing on Campus	_
	-	tudents required to have a personal or laptop computer?	
	Yes		
	No		
		165	
		ber of college-owned workstations available for general student use. 165	
		Dorms	
	<u></u>	Library	
	<u> </u>	Computer center	
		Student center	
	Chec	k off if these apply:	
	~	Dorms wired for high speed internet connections (e.g. Ethernet, T1, T3).	
	~	Dorms wired for access to campus-wide network.	
	~	E-mail accounts provided to all students.	
		Online course registration for freshmen.	
	V	Commuter/off-campus students can connect to campus network.	
	~	Computer repair service available on campus.	
	~	Computer helpline available.	
	~	Online library (ability to read books, periodicals, etc. on-line).	
		Discounted computer software for sale (on-campus store).	
		Discounted computer hardware for sale (on-campus store).	
		Student web hosting.	
	~	Wireless network.	

Placement and Credit by Examination

Print Survey Page 28 of 60

E6.	Information should reflect policies affecting freshmen entering Fall 2010. Institutional/departmental examinations used for placement, counseling, or credit.
	Yes o
	No C
E7.	Maximum number of credits awarded for prior work and/or life experiences
	30
E8.	Policy limiting hours of credit by examination that may be counted toward a degree:
	Hours of credit by examination may be counted toward associate degree
	Hours of credit examination may be counted toward a bachelor's degree 30
	Other credit by examination policy
	All credit by examination should be completed prior to junior status.
E9.	Credit and/or placement awarded for International Baccalaureate?
	Yes C
	No C
	(The next question is E11.0.)
_	rd's Advanced Placement Program (AP)
E11.0.	Advanced Placement Official Prefix First Middle Last Suffix
	Madeleine Whittaker
	Title
	Director of Records and Correspondent Management
	Phone Number
	Area Code Number Extension 305 8993143
	E-mail
	mwhittaker@mail.barry.edu
E11.	AP Credit and Placement
	Describe your institution's use of AP scores. Check all that apply. Credit awarded for qualifying AP scores
	— Discovery tinto higher level courses avanded for availitying AD course
	Placement into higher-level courses awarded for qualifying AP scores
	Sophomore standing available for qualifying AP scores
E11.1.	AP Credit and Placement Policy a.) Provide a brief description of your institution's AP credit and placement policy
	any monator a sinor assembles in signature presentant p
	b.) If your institution's AP credit and placement policy information is available online, provide the URL in the space below.
	www.barry.edu/ugcatalog/pdf/ugcat13.pdf
	If this URL does not lead <i>directly</i> to the AP credit and policy information, indicate the page on which that information is found or give other instructions for finding AP policy information at this URL:

https://sdc.collegeboard.com/sdc/ef/printview.do?surveyId=130922&orgId=4023&forward... 2/18/2009

Print Survey Page 29 of 60

E11.2.	AP and Ad	missions						
	Describe th	ne relative im	portance of A	AP in the colle	ege admissio	ns process		
	Very	important						
	C Impo	ortant						
	Cons	sidered						
	Not of	considered						
	Provide ad school stud		mation on the	role of AP ir	n your college	's admissions proce	ess that would be	of interest to high
								△
College Boar E13.0.	d's College CLEP offici		nination Pro	gram (CLEP)			
	Prefix	First	Middle	Last	Suffix	1		
		Debra		Weyman				
	Phone Nur							
	Area Code		Extens	ion				
	305	8993860	J					
	E-mail	0 "1						
	dweyman	@mail.barry	.edu					
E13.	Number of	freshmen en	tering in Fall	2008 who re	ceived credit	on the basis of CLE	P examinations.	
	0							
	freshmen)	total student	s entering in	Fall 2008 wh	o received cr	edit on the basis of	CLEP examination	ons (including
	4							
E14.	examination this page. The based CLE recommend	ns. Indicate y The Americal P examination ded cut score	your policy fon Council on ons with the e	r the College Education (A exception of L evel 2 - 59, G	-Level Examir CE) recomme Level 2 French erman Level 2 ed basis.	d. Score ranges an nation Program (CL ends awarding cred n, German, and Spi 2 - 60, Spanish Lev	.EP) computer-ba lit for scores of 50 anish, which have el 2 - 63). A scor	ased test (CBT) on 0 for all computer- e larger e of "99" indicates
	American	Literature			Exam Grade 46	Required for Credi	it; Number of Cre	dit Hours Awarded
	Analyzing	and Interpre	ting Literature	e	49		3	
	Freshman	College Cor	nposition		44		6	
	English Co	omposition						
	English Co	omposition w	ith Essay		47		3	
	English Lit	terature						
	Humanitie	es						
	College Al	lgebra			45		3	
	College Al	lgebra - Trigo	onometry		45		3	

Biology

Page 30 of 60 Print Survey

	46	6
Chemistry	47	6
Precalculus		
Calculus	47	3
College Mathematics	45	6
Natural Sciences		
Trigonometry	50	3
French - Level 1	41	6
French - Level 2		
German - Level 1	40	6
German - Level 2		
Spanish - Level 1	41	6
Spanish - Level 2		
American Government	47	3
Educational Psychology, Introduction To	47	3
History of the United States I	45	3
History of the United States II	45	3
Human Growth and Development	45	3
Macroeconomics, Principles of	48	3
Microeconomics, Principles of	47	3
Psychology, Introductory	47	3
Social Sciences and History		
Sociology, Introductory	47	3
Western Civilization I	46	3
Western Civilization II	47	3
Accounting, Principles of	47	6
Business Law, Introductory	51	3
Financial Accounting		
Information Systems and Computer Applications	52	3
Management, Principles of	47	3
Marketing, Principles of	48	3

If necessary, refer to the definitions below while completing the following questions.

Online (80+% of content delivered online):

A course where most or all of the content is delivered online. Typically have no face-to-face meetings.

Blended (30 to 79% of content delivered online):

A course that blends online and face-to-face delivery. Substantial proportion of the content is delivered online, typically uses online discussions, and typically has some face-to-face meetings.

<u>Traditional or Web-facilitated (0 to 29% of content delivered online):</u>
A course that uses little or no online technology - content is delivered in writing or orally, or uses web-based technology to facilitate

Print Survey Page 31 of 60

what is essentially a face-to-face course. Examples of this might be posting the syllabus or list of assignments on a web page.

E15. Di	stance Learn	ing Official					
F	irst L	ast					
L	inda	Cahill					
Т	itle						
A	Associate Dea	an					
Pl	none Number	(If international, enter cou	ntry code)				
C	Country Code		Area Cod City Code	e Number	Extension		
		4	305	8994005			
Е	mail Address						
I	cahill@mail.b	arry.edu					
	nline offering of October 1	gs (<u>80+% of content delive</u> 5, 2008	red online) b	y your institution a	as of the insti	tution's official fall reportin	g date ι
	No Onlin	e offerings					
	Online co	ourses, but no fully online p	orograms				
	Online pr	rogram(s)					
E15.2. BI	ended offeri	ngs (<u>30 to 79% of content</u> ctober 15, 2008	delivered on	line) by your instit	ution as of th	e institution's official fall re	porting
	No Blend	led offerings					
	Blended	courses, but no blended p	rograms				
,	•	program(s)					
E15.3. W	hat was the	first year your institution	provided or	nline or blended	offerings:		
Ī	Does not	apply; no online or blended	d offerings				
А	n online cour	se was first offered in	(enter y	/ear)			
А	n online prog	ram was first offered in	(enter	r year)			
А	blended cou	rse was first offered in	(enter	year)			
А	blended prog	gram was first offered in	(ente	er year)			
as	of October 1	mber of students that took 5, 2008) and your best est s in the chart below.	at least one of the part of th	online course (as percentage of the	of the institut se that took a	ion's official fall reporting o	date or n each
D(st	CM), dentistry udies (MHL, F	at the first professional d (DDS, DMD), medicine (NRav), Pharmacy (BPharm, nistry (BD, MDiv).]	ЛD), optomet	ry (OD), osteopat	hic medicine	(DO), rabbinical and Talm	nudic
		Number of students who took at least one online course	Percent of to students who of their course	no took all			
U	Indergraduate						
G	Graduate						
F	irst-professio	nal					
А	ny other for-c	redit	P				

Any non-credit Total E15.5. By Fall 2009, total online enrollment (at all levels) is expected to: Grow by about percent Stay about the same Decrease Does not apply; no online/distance offerings (80+% of content delivered online) E15.6. Face-to-face, online and blended program offerings at your institution as of the institution's official fall reporting date as of October 15, 2008; check all that apply. **Face-to-face Programs Online Programs Blended Programs** 80+% of content 30 to 79% of content delivered online delivered online Undergraduate Graduate Undergraduate Graduate Undergraduate Graduate (Associate or (Associate or (Associate or Bachelor) Bachelor) Bachelor) None **Business** Г Computer and information sciences Education Engineering Health professions and related Liberal arts and sciences, general studies, humanities Psychology Social sciences and history Any other discipline E15.7. What is your best estimate of the percentage of course sections in each of the following categories as of the institution's official fall reporting date or as of October 15, 2008? Percentages should total 100%. Count each individua section of a multi-section course (e.g., six sections of Biology 101 represent six course sections.) Percent of Course Sections Taught as an online course: Taught as a blended course: Taught face-to-face: Taught other (explain below) Total 100% Explain instruction types used for courses classified above in "Taught other":

Page 32 of 60

E. Academic Offerings and Policies.

Print Survey

CDS E1. Special Study Options: Identify those programs available at your institution. Refer to the Common Data Set (CDS) glossary for definitions.

Print Survey Page 33 of 60

	~	Accelerated program	
		Cooperative education program	
		Cross-registration	
		Distance learning	
	~	Double major	
		Dual enrollment	
	~	English as a Second Language	
		Exchange student program (domestic)	
		External degree program	
	~	Honors program	
		Independent study	
	~	Internships	
		Liberal arts/career combination	
		Student-designed major	
	~	Study abroad	
	~	Teacher certification program	
		Weekend college	
	Othe	er (specify):	
E1.1.	Other	r off-campus study options.	
		New York semester	
		Semester at sea	
		United Nations semester	
		Urban semester	
		Washington semester	
E1.2.	Do yo	ou offer GED preparation?	
	Yes	6	
	No	©	
		ou a GED test center?	
	Yes		
	No	©	
E1.3.		have formal partnerships with national corporations, local businesses, or high schools describe them briefly clude dual enrollment or outreach programs here):	(do
E1.4.	Do yo	ou offer license preparation in the following areas?	

Preparation on campus Exam given on campus

Print Survey Page 34 of 60

	Aviation				
	Dental hygiene				
	Nursing				
	Occupational Therapy				
	Paramedic				
	Physical Therapy				
	Radiology				
	Real Estate				
E1.5.	Do you have a separate offerings?	undergraduate ho	nors college with	n different admission requirements a	and different academic
	Yes _				
	No 🌀				
	If so, please describe be academic program.	riefly the admission	requirements, the	he number of freshmen admitted (in	general) and the
E1.7.	Programs leading to cor			n In conjunction with another institu	ıtion
	Dentistry (DDS or DMD		At your montano	The Conjunction with another institu	idon
	Osteopathic Medicine (DO)			
	Pharmacy (D.Pharm)				
	Podiatry		$\overline{\checkmark}$		
	Master of Business Adı	ministration (MBA)	✓		
	Medicine (MD)				
	Master of Fine Arts (MF	FA)			
	Law (JD or LL.B)				
	Optometry (OD)				
	Veterinary Medicine (D	VM)			
	Accounting		<u> </u>		
	Architecture				
	Chemistry				
	Education				
	Engineering				
	Environmental Studies				
	Forestry				
	Mathematics				

V

Nursing

Print Survey Page 35 of 60

Оссь	upational Therapy		П	
Phys	sical Therapy		П	
Psyc	chology		П	
Socia	al Work	<u>~</u>	П	
	erative Education (co-op) Program: ate whether co-op program is available All areas of study Some areas of study	in:		
lf a co □ □	o-op program is available in only some Agriculture Architecture	areas of study, pl	ease check each such area in the list belo	w:
	Biological/life sciences Business/marketing			
	Communications/communication tech Computer/information sciences	nologies		
	Criminal justice/protective services Engineering/engineering technologies	3		
	Family & consumer sciences Health professions and related science			
	Natural resources/environmental scie			
	Parks and recreation Personal and culinary services			
	Physical sciences Public administration/social work			
	Psychology Trade and industry			
	Visual and performing arts Other			
If "O	ther" selected above, please specify:			
Academic Support	next question is E3) Services fy the academic support services offer	ed to students.		
<u> </u>	Writing center			
✓	Learning center Tutoring			
V	Remedial instruction Pre-admission summer program			

Print Survey Page 36 of 60

	/	Reduced course load	
	/	Study skills assistance	
E3.1.	Are a	cademic support services available:	
		ings (after 6:00PM)	
	Yes		
	No		
	Week Yes	ends	
	No		
- 4			
⊑ 4.	ıı you	wish, describe other characteristics of your academic offerings and policies.	_
			4
E5.		outing on Campus	
		tudents required to have a personal or laptop computer?	
	Yes		
	No		
	Num	ber of college-owned workstations available for general student use. 165	
	Locat	ion of workstations.	
	V	Dorms	
	V	Library	
	V	Computer center	
		Student center	
		k off if these apply:	
	~	Dorms wired for pages to compute wide naturals.	
	V	Dorms wired for access to campus-wide network.	
	V	E-mail accounts provided to all students.	
		Online course registration for freshmen.	
	\checkmark	Commuter/off-campus students can connect to campus network.	
	~	Computer repair service available on campus.	
	\checkmark	Computer helpline available.	
	~	Online library (ability to read books, periodicals, etc. on-line).	
		Discounted computer software for sale (on-campus store).	
		Discounted computer hardware for sale (on-campus store).	
		Student web hosting.	
	\checkmark	Wireless network.	

Placement and Credit by Examination

E6. Information should reflect policies affecting freshmen entering Fall 2010.

Print Survey Page 37 of 60

Institutional/departmental examinations used for placement, counseling, or credit. Yes
19
No C
E7. Maximum number of credits awarded for prior work and/or life experiences
30
E8. Policy limiting hours of credit by examination that may be counted toward a degree:
Hours of credit by examination may be counted toward associate degree
Hours of credit examination may be counted toward a bachelor's degree 30
Other credit by examination policy All credit by examination should be completed prior to junior status.
All Credit by examination should be completed prior to junior status.
E9. Credit and/or placement awarded for International Baccalaureate?
Yes 🍙
No C
(The next question is E11.0.) College Board's Advanced Placement Program (AP)
E11.0. Advanced Placement Official
Prefix First Middle Last Suffix
Madeleine Whittaker
Title
Director of Records and Correspondent Management
Phone Number
Area Code Number Extension
305 8993143
E-mail
mwhittaker@mail.barry.edu
College Board's College-Level Examination Program (CLEP)
E13.0. CLEP official
Prefix First Middle Last Suffix
Debra Weyman
Phone Number Area Code Number Extension
305 8993860
E-mail
dweyman@mail.barry.edu
E13. Number of freshmen entering in Fall 2008 who received credit on the basis of CLEP examinations.
Number of total students entering in Fall 2008 who received credit on the basis of CLEP examinations (including freshmen)
4
F14. Indicate the minimum score at which credit is generally awarded. Score ranges are on a 20-80 scale for all

Print Survey Page 38 of 60

examinations. Indicate your policy for the College-Level Examination Program (CLEP) computer-based test (CBT) on this page. The American Council on Education (ACE) recommends awarding credit for scores of 50 for all computer-based CLEP examinations with the exception of Level 2 French, German, and Spanish, which have larger recommended cut scores (French Level 2 - 59, German Level 2 - 60, Spanish Level 2 - 63). A score of "99" indicates that credit is awarded on an individually-determined basis.

	Exam Grade Required for Credit	; Number of Credit Hours Awarded
American Literature	46	6
Analyzing and Interpreting Literature	49	3
Freshman College Composition	44	6
English Composition		
English Composition with Essay	47	3
English Literature		
Humanities		
College Algebra	45	3
College Algebra - Trigonometry	45	3
Biology	46	6
Chemistry	47	6
Precalculus		
Calculus	47	3
College Mathematics	45	6
Natural Sciences		
Trigonometry	50	3
French - Level 1	41	6
French - Level 2		
German - Level 1	40	6
German - Level 2		
Spanish - Level 1	41	6
Spanish - Level 2		
American Government	47	3
Educational Psychology, Introduction To	47	3
History of the United States I	45	3
History of the United States II	45	3
Human Growth and Development	45	3
Macroeconomics, Principles of	48	3
Microeconomics, Principles of	47	3
Psychology, Introductory	47	3
Social Sciences and History		
Sociology, Introductory	47	3
Western Civilization I	46	3

Print Survey Page 39 of 60

	Western Civilization II	47	3
	Accounting, Principles of	47	6
	Business Law, Introductory	51	3
	Financial Accounting		
	Information Systems and Computer Applica	tions 52	3
	Management, Principles of	47	3
	Marketing, Principles of	48	3
	If necessary, refer to the definition	ns below while completing th	e following questions.
	Online (80+% A course where most or all of the content is	6 of content delivered online s delivered online. Typically	
A course tha	at blends online and face-to-face delivery. Sul	79% of content delivered onlinestantial proportion of the cocally has some face-to-face in	ntent is delivered online, typically uses online
A course that what is es	Traditional or Web-facilita t uses little or no online technology - content sentially a face-to-face course. Examples of t	ted (0 to 29% of content deli is delivered in writing or oral this might be posting the syll	ly, or uses web-based technology to facilitate
E15.	Distance Learning Official		
	First Last		
	Linda		
	Title		
	Associate Dean		
	Phone Number (If international, enter country	y code)	
		Area Code Number City Code	Extension
	V	305 8994005	
	Email Address		
	lcahill@mail.barry.edu		
E15.1.	Online offerings (80+% of content delivered as of October 15, 2008	d online) by your institution a	s of the institution's official fall reporting date (
	No Online offerings		
	No Online offeringsOnline courses, but no fully online prog	grams	
	Online courses but no fully online pro-	grams	
E15.2.	Online courses, but no fully online program(s)		ution as of the institution's official fall reporting
E15.2.	Online courses, but no fully online program(s) Blended offerings (30 to 79% of content de		ution as of the institution's official fall reporting
E15.2.	Online courses, but no fully online program(s) Conline program(s) Blended offerings (30 to 79% of content ded date or as of October 15, 2008	livered online) by your institu	ution as of the institution's official fall reporting
E15.2.	Online courses, but no fully online program(s) Online program(s) Blended offerings (30 to 79% of content de date or as of October 15, 2008 No Blended offerings	livered online) by your institu	ntion as of the institution's official fall reporting
	Online courses, but no fully online program(s) Online program(s) Blended offerings (30 to 79% of content de date or as of October 15, 2008 No Blended offerings Blended courses, but no blended program(s)	livered online) by your institu	
	Online courses, but no fully online program(s) Conline program(s) Blended offerings (30 to 79% of content dedate or as of October 15, 2008 No Blended offerings Blended courses, but no blended program(s)	livered online) by your institurants	
	Online courses, but no fully online program(s) Conline program(s) Blended offerings (30 to 79% of content dedate or as of October 15, 2008 No Blended offerings Blended courses, but no blended program(s) What was the first year your institution pr	livered online) by your institurants rams rovided online or blended of	
	Online courses, but no fully online program(s) Blended offerings (30 to 79% of content dedate or as of October 15, 2008 No Blended offerings Blended courses, but no blended program(s) What was the first year your institution pr	livered online) by your institurants	

Print Survey Page 40 of 60

	A blended course w	ras first offered in (enter year)
	A blended program	was first offered in (enter year)
E15.4.		of students that took at least one online course (as of the institution's official fall reporting date or 08) and your best estimate of the percentage of these that took all of their courses online in each he chart below.
	DCM), dentistry (DDS	e first professional degree is defined as an award in one of the following fields: chiropractic (DC S, DMD), medicine (MD), optometry (OD), osteopathic medicine (DO), rabbinical and Talmudic Pharmacy (BPharm, PharmD), podiatry (PodD, DP, DPM), veterinary medicine (DVM), law (LLB, (BD, MDiv).]
		Number of students Percent of these who took at least one students who took all online course of their courses online
	Undergraduate	
	Graduate	
	First-professional	
	Any other for-credit	
	Any non-credit	
	Total	
E15.5.	By Fall 2009, total or	nline enrollment (at all levels) is expected to:
	Grow by about	percent
	Stay about the	same
	Decrease	
	© Does not apply no online/distance o (80+% of content de	offerings
E15.6.	Face-to-face, online	and blended program offerings at your institution as of the institution's official fall reporting date

E15.6. Face-to-face, online and blended **program offerings** at your institution as of the institution's official fall reporting date as of October 15, 2008; check all that apply.

	Face-to-face P	rograms	Online Prog 80+% of cor delivered or	ntent	Blended Programs 30 to 79% of content delivered online		
	Undergraduate (Associate or Bachelor)	Graduate	Undergraduate ((Associate or Bachelor)		Undergraduate ((Associate or Bachelor)	Graduat	
None							
Business							
Computer and information sciences							
Education							
Engineering							
Health professions and related sciences							
Liberal arts and sciences, general studies, humanities							
Psychology							
Social sciences and history							
Any other discipline							

E15.7. What is your best estimate of the percentage of **course sections** in each of the following categories as of the institution's official fall reporting date or as of October 15, 2008? Percentages should total 100%. Count each individua

Print Survey Page 41 of 60

	section of a multi-section co	ourco (o a	civ co	ctions	of Riol	ogy 101	ropros	ont six course sections	١
	Section of a multi-section of	, •	, six se cent of	CUOUS	OI DIOIC	ogy 101	repres	ent six course sections.)
		Course		ns					
	Taught as an online course	e:							
	Taught as a blended cours	e:							
	Taught face-to-face:								
	Taught other (explain belo	w)							
	Total	100%							
	Explain instruction types u		urses c	lassifie	d abov	e in "Ta	auaht ot	her":	
	- при								
F. Student Life	fe Percentages of first-time, fil	et-voor de	aree-e	ookina	(frachr	man) eti	idente :	and all degree-seeking	undergraduates
00011.	enrolled in Fall 2008 who fit					nan) su	adents (and an degree-seeking	undergraduates
								First-time, first-year (freshman) students	Undergraduate
	Percent who are from out aliens from the numerator				tional/r	onresid	lent	41	15
	Percent of men who join fr		minator	,					
	Percent of women who join		,						
	-				•				
	Percent who live in college	-owned, -	operate	ed, or -a	affiliate	d housii	ng	63	37
	Percent who live off campu	is or comr	nute					37	63
	Percent of students age 25	and olde	r						27
				F:-	4 4	6	(5		
	Average age of full-time st	udents		_		e, first-ye	ear (fres	shman) students Under	graduates
	-		l 4 4 5	\ _	8			23	
	Average age of all student	s (full- and	ı part-tii	me) 1	8			24	
	Optional								
CDS F2.									
	Optional								
CDS F3.									
CDS F4.	Optional								
	Optional								
	Optional								
	Optional								
	Optional								
	Optional								
	Optional								
	Check the intercollegiate, ir	itramural a	and clul	h sports	s spons	sored by	v vour i	nstitution Indicate if ath	letic scholarships are
10.	available.	itiaiiiaiai	aria olai	о ороги	о ороги	3010a b	y your i	noticulon. Indicate ii dui	
	Inte	rcollegiate	Intram	nural	Schol	arship	Club		
		e Female	Male I	Female	Male	Female	Male I	Female	
	Archery								
	Badminton								
	Baseball				$\overline{\vee}$				

Print Survey Page 42 of 60

5								
Basketball	V	✓		~	~	✓	~	V
Bowling								
Boxing								
Cheerleading								
Cricket								
Cross-Country								
Diving							~	V
Equestrian								
Fencing								
Field Hockey								
Football								
Football (Non-Tackle)			<u> </u>	✓				
Golf	V	✓	~	V	V	<u> </u>		
Gymnastics								
Handball								
Ice Hockey								
Judo								
Lacrosse								
Racquetball								
Rifle								
Rodeo								
Rowing (Crew)		<u> </u>				<u> </u>		
Rugby								
Sailing								
Skiing								
Skin Diving			<u> </u>	<u></u>				
Soccer	<u> </u>	<u>~</u>	<u> </u>	<u></u>	✓	<u></u>	<u> </u>	·
Softball		<u>~</u>	<u></u>	<u></u>		_	~	
Squash								
Swimming								
Sync. Swimming								
Table Tennis								
Tennis	<u> </u>	<u></u>			<u>~</u>	~		
Track And Field								
Triathlon								
Volleyball		<u> </u>	✓	<u> </u>	✓	<u> </u>	<u> </u>	
Water Polo								

Print Survey Page 43 of 60

	Weightlifting	ſ									
	Wrestling	ſ									
	Optional										
Fŏ.	Freshman Ori		ilable								
	Yes 🍙										
	No 🕝										
	Mandatory?										
	Yes 🌀										
	No 🕝										
	Is there a sep	arate charg	е								
	Yes										
	No 🌀										
	Amount \$										
	Can you prere	egister for c	asses								
	Yes 🍙										
	No 🕝										
	Use these lin	es to descri	be you	ır orientat	ion pr	ogram	, inclu	iding wh	nen he	eld and duration:	
											$\overline{}$
F9.	Optional										
	Optional										
F12.	Optional										
	penses (G1-G										
G.	Chief Financia		r								
	Name Informa Prefix F	ation First	Midd	ا ما	ast		Suff	iy.			
		H. Dart			- Hume:	ston					
	Title		,								
	Director of F	inancial Aid			1						
	Phone Number				1						
	Area Code N	lumber	Ex	tension							
	E-mail										
	humeston@	mail.barry.e	du								
	Financial aid		numb	er							
	Area Code N		Ex	tension							
		3993673									
	Title IV Code										
	001466										

Provide 2009-2010 academic year costs of attendance for the following categories that are applicable to your institution.

Print Survey Page 44 of 60

CDS G1 (fr). Undergraduate full-time tuition, required fees, room and board. (If costs vary by class, provide Freshman costs.)

List the typical tuition, required fees, and room and board for a full-time undergraduate student for the FULL 2009-2010 academic year (30 semester hours or 45 quarter hours for institutions that derive annual tuition by multiplying credit hour cost by number of credits). A full academic year refers to the period of time generally extending from September 1 June; usually equated to two semesters, two trimesters, three quarters, or the period covered by a four-one-four plan. Room and board is defined as double occupancy and 19 meals per week or the maximum meal plan.

Required fees include only charges that all full-time students must pay that are *not* included in tuition (e.g., registratio health, or activity fees). Do *not* include optional fees (e.g., parking, laboratory use).

ſRea	uired	fees	should	not	include	ap	plication	and	orientation	on fees.]
1	u o u		0			ωp	poa	u	o o cat.	,

Tuition	and fees	provided are	firm and	final for	Fall 2009-2010)
i uition	and ices	provided are	III III aliu	IIIIai ioi	1 411 2003-2010	,.

- Fall 2009-2010 tuition and fee figures provided are projections.
- Fall 2009-2010 tuition and fee figures are **not available** at this time.

Estimated date when final figures will be available (MM/DD) 05/05

	2008- 2009 (prior year)	2009-2010 (first-year students)
Private institution tuition:	\$ 25500	\$
Public institution tuition, in-district:	\$	\$
In-state, out-of-district tuition (provide only if different from the in-district rate):	\$	\$
Out-of-state tuition:	\$	\$
Tuition/nonresident aliens (provide only if different from tuition for domestic first-year students):	\$	\$
Required fees:	\$	\$
Room and board (on-campus):	\$ 8256	\$
Room only on-campus (provide only if room AND board not available):	\$	\$
Comprehensive tuition and room/board fee (provide only if school cannot separate tuition from room/board fees):	\$	\$
Other cost information (2009-2010)		

Other cost information (Prior Year, 2008-2009)

CDS G1 (ug). Undergraduate figures should represent costs for first-year students and all other undergraduates.

List the typical tuition, required fees, and room and board for a full-time undergraduate student for the FULL 2009-2010 academic year (30 semester hours or 45 quarter hours for institutions that derive annual tuition by multiplying credit hour cost by number of credits). A full academic year refers to the period of time generally extending from September 1 June; usually equated to two semesters, two trimesters, three quarters, or the period covered by a four-one-four plan. Room and board is defined as double occupancy and 19 meals per week or the maximum meal plan.

Required fees include only charges that all full-time students must pay that are *not* included in tuition (e.g., registratio health, or activity fees.) Do *not* include optional fees (e.g., parking, laboratory use).

[Required fees should not include application and orientation fees.]

2008-	2009-2010
2009	(undergraduate
(prior	students)
year)	

Print Survey Page 45 of 60

Private institution t	tuition:			\$	\$
Public institution to	u ition , in-disti	rict:		\$	\$
In-state, out-of-distri	ct tuition (pro	vide only if differe	ent from the in-district rate):	\$	\$
Out-of-state tuition:				\$	\$
Tuition/nonresiden year students): Required fees:	t aliens (prov	ride only if differe	ent from tuition for domestic first-	\$	\$
Room and board (c	on-campus):			\$	\$
		one to the 2000 t	2000 Freehman easte diaplays		\$
G 1.1 (II). Use the following cha	Incorrect	Correct	2009 Freshman costs displaye	u in the C	DS GT (II) Chart above.
	2008-2009	2008-2009			
Private Tuition	\$	\$			
Public in-state	\$	\$			
Public out-of-district	\$	\$			
Public out-of-state	\$	\$			
Non-resident aliens	\$	\$			
Required fees	\$	\$			
Room and board	\$	\$			
Freshman Costs for	2008-2009 w	ere wrong becau	ise:		
I.1 (ug). Use the following cha above.	Incorrect	Correct	2009 Undergraduate costs dis _l	olayed in	the CDS G1 (ug) chart
Private Tuition	2008-2009	2008-2009			
Public in-state	\$	\$ •			
Public out-of-district	\$	\$			
	*	\$			
Public out-of-state	\$	\$			
Non-resident aliens	\$	\$			
Required fees	\$	\$			
Room and board	\$	\$			
Undergraduate Cost	s for 2008-20	09 were wrong b	pecause:		
CDS G5. Provide the estimated	d expenses fo	or a typical full-tin	ne undergraduate student:		
Books and supplies			\$ 800		
Residents (on-camp Transportation	us)		\$ 1920		
Other expenses			\$ 1500		

Print Survey Page 46 of 60

	mmuters (living at home)			
В	Board only	\$		
Т	ransportation	\$ 2770		
C	Other expenses	\$ 1400		
Co	mmuters (not living at home)			
R	Room only	\$ 1700		
В	Soard only	\$		
	otal room and board f your college cannot provide separate room and	\$		
b	oard figures for commuters not living at home)			
Т	ransportation	\$ 2770		
C	Other expenses	\$ 1700		
CDS G6. Und	lergraduate per-credit-hour charges (tuition only). (If costs vary by class, provide Fi	reshman c	osts.)
			2008-2009	9 2009-2010
Pri	vate institutions:		\$ 765	\$
Pul	blic institutions in-district:		\$	\$
In-s	state, out-of-district (provide only if different from	the in-district rate):	\$	\$
Ou	t-of-state:		\$	\$
No	nresident aliens (provide only if different from f	igure for domestic first-year students)	: \$	\$
G1 and	er estimated expenses for international students and should not include estimated expenses in G other expenses unique to international students	5. Typically, the figure reported here	nclude cost represents l	t information from long-distance trav
H. Financial Aid				
Financial Aid				
CDS H1. Aid	Awarded to Enrolled Undergraduates			
the cate use not the	er total dollar amounts awarded to enrolled full-t same cohort reported in CDS question B1, " egories. Note: If the data being reported are final the 2007-2008 academic year's CDS question E qualifying for federal aid). Aid that is non-need need-based aid column. (For a suggested or the entry for "non-need-based scholarship of	Total degree-seeking" undergradua figures for the 2007-2008 academic 31 cohort. Include aid awarded to inte -based but that was used to meet r der of precedence in assigning cat	ates) in the year (see the ernational strated need should regories of	following ne next item below udents (i.e., those d be reported in aid to cover need
Indi	cate academic year for which data are reported	for items H1 , H2 , H2A , H3 , and H6 :		
	2008-2009 estimated			
(2007-2008 final			
Whi	ich needs-analysis methodology does your instit Federal methodology (FM)	ution use in awarding institutional aid	?	
	Institutional methodology (IM)			
	Both FM and IM			

Scholarships/grants

Federal

Need-based aid (include

meet need) \$

Non-need-based aid (exclude

non-need-based aid used to non-need-based aid used to

meet need) \$

Print Survey Page 47 of 60

	\$ 7309246	\$ 231257
State (i.e., all states, not only the state in which your institution is located)	\$ 1682660	\$ 8414640
Institutional: Endowed scholarships, annual gifts and tuition funded grants, awarded by the college, excluding athletic aid and tuition waivers (which are reported below	\$ 4573807)	\$ 20121526
Scholarships/grants from external sources (e.g., Kiwanis, National Merit) not awarded by the college	\$ 13500	\$ 48212
Total scholarships/grants	\$ 13579213	\$ 28815635
Self-Help		
Student loans from all sources (excluding parent loans)	\$ 14483820	\$ 19828646
Federal work-study	\$ 3588493	
State and other (e.g., institutional) work- study/employment (Note: Excludes Federal Work-Study captured above.)	\$	\$ 258797
Total self-help	\$ 18072313	\$ 20087443
Parent loans	\$	\$ 2022980
Tuition waivers (Note: Reporting is optional. Report tuition waivers in this row if you choose to report them. Do not report tuition waivers elsewhere.)	\$	\$ 1675749
Athletic awards	\$	\$ 2211463

CDS H2. Number of Enrolled Students Awarded Aid:

List the number of degree-seeking full-time and less-than-full-time undergraduates who applied for and were awarded financial aid from any source. Aid that is non-need-based but that was used to meet need should be counted as need-based aid. Numbers should reflect the cohort awarded the dollars reported in H1.

Note: In the chart below, students may be counted in more than one row, and full-time freshmen should also be counted as full-time undergraduates.

	First-time, full- time freshmen	Full-time undergrad (incl. fresh)	Less than full- time undergrad
 a) Number of degree-seeking undergraduate students (CDS Item B1 if reporting on Fall 2008 cohort) 	584	4087	
b) Number of students in line a who applied for need-based financial aid	503	3307	
c) Number of students in line ${\bf b}$ who were determined to have financial need	457	3120	
d) Number of students in line \boldsymbol{c} who were awarded any financial aid	456	3110	
e) Number of students in line ${\bf d}$ who were awarded any need-based scholarship or grant aid	359	2164	
f) Number of students in line ${\bf d}$ who were awarded any needbased self-help aid	423	2880	
g) Number of students in line ${\bf d}$ who were awarded any nonneed-based scholarship or grant aid	455	3044	
 h) Number of students in line d whose need was fully met (exclude PLUS loans, unsubsidized loans, and private alternative loans) 	49	197	
 i) On average, the percentage of need that was met of students who were awarded any need-based aid. Exclude any aid that was awarded in excess of need as well as any resources that were awarded to replace EFC (PLUS loans, unsubsidized loans, and private alternative loans) 	74	55	26
 j) The average financial aid package of those in line d. Exclude any resources that were awarded to replace EFC (PLUS loans, unsubsidized loans, and private alternative loans) 	\$ 24934	\$ 17576	\$ 6263

k) Average need-based scholarship or grant award of those in

Print Survey Page 48 of 60

line e	\$ 7985	\$ 6596	\$ 2894
I) Average need-based self-help award (excluding PLUS loans, unsubsidized loans, and private alternative loans) of those in line ${\bf f}$	\$ 3507	\$ 6811	\$ 5380
m) Average need-based loan (excluding PLUS loans, unsubsidized loans, and private alternative loans) of those in line f who received a need-based loan	\$ 3507	\$ 5159	\$ 5074

CDS H2A. Number of Enrolled Students Awarded Non-need-based Grants and Scholarships:

List the number of degree-seeking full-time and less-than-full-time undergraduates who had no financial need and who were awarded institutional non-need-based grant or scholarship aid. Numbers should reflect the cohort awarded the dollars reported in H1.

Note: In the chart below, students may be counted in more than one row, and full-time freshmen should also be counted as full-time undergraduates.

	First-time, Full- Time Freshman	Full-time Undergrad (inc. fresh)	Less than Full- time Undergrad
n) Number of students in line a who had no financial need and who were awarded institutional non-need-based scholarship or grant aid (exclude those receiving athletic awards and tuition benefits)	62	398	
o) Average dollar amount of institutional non-need-based scholarship and grant aid awarded to students in line ${\bf n}$	\$ 8867.74	\$ 8089.58	\$ 3125
p) Number of students in line a who were awarded an institutional non-need-based athletic scholarship or grant	19	144	
q) Average dollar amount of institutional non-need-based athletic scholarships and grants awarded to students in line n	\$ 11885	\$ 15357	\$

H3. Student aid and college costs

Numbers should reflect the cohort to which responses in H1, H2, and H2a refer. Data from these three questions (as well as responses in CDS B1, CDS G1, and CDS H1) will be used by the College Board for its annual reports on aggregate amounts of student aid, tuition discounting, and college costs. These reports do not refer to institutions by name; data are presented in categories such as 4-year private, 4-year public, etc., so that individual institution data cannot be identified.

Indicate academic year for which data are reported for items H1, H2, H2A, H3, and H6:

2008-2009 estimated

2007-2008 final

Degree-seeking first-time, full-time freshmen

a) Indicate the number of enrolled degree-seeking first-time, full-time freshmen awarded institutional scholarships an grant aid for the same academic year indicated in responses to H1, H2, and H2a. This number should include student: receiving athletic aid, but it should not include students receiving only tuition waivers.

576

b) Indicate the total amount of institutional scholarships and grant aid awarded to degree-seeking first-time, full-time freshmen for the same academic year cited in H1, H2, H2a, and H3a. This dollar amount should represent institutional (endowment, alumni, or other institutional awards) and external funds awarded by the college (excluding athletic aid and tuition waivers). This amount should not include Federal and State grants/scholarships.

\$ 7623848

Indicate the total amount of athletic aid awarded to the degree-seeking first-time, full-time freshmen in the academic year cited above:

\$ 369618

Indicate the total amount of tuition waivers awarded to the degree-seeking first-time, full-time freshmen in the academic year cited above:

Print Survey Page 49 of 60

\$ 237341

All degree-seeking undergraduates

same	acaden	nic year c														
\$																
are the	e gradu	ates and	loan typ	oes to in	clude and	l excl	lude i	n orde	r to fil	l out C)S H4,	H4a, I	H5 ar	nd H5a		
une 30 udents), 2008 v and rec	who starte ceived a b	ed at you	ır institut	ion as	;	a) thos	se who				itutions	8			
			borrow	ed while	enrolled											
d loans	6															
state,	Federal	l Perkins,	Federal	Stafford	Subsidized	ď anc	d Unsu	ubsidize	ed, pri	ivate lo	ans tha	at were	e certi	ified by	your	
	de the p															
	ation Lo	ans. NOT														
Popo			r borrow	or cumul	ativo undo	rarad	luato i	ndobto	dnoss	of thos	o in li	no H4				
	it tile av	erage per	1-DOITOW	er cumu	alive under	rgrau	uale	nueble	uness	o or trios	oc III III	IC 114.				
Repor Perkir Educa	ns, Fede ation Lo	eral Staffo ans. Thes	rd Subsi	idized ar	d Unsubsid	dized	l. Inclu	ıde bot	th Fed	eral Dir	ect Stu	udent L	Loans	and F	ederal l	Famil
\$																
Is nee	ed-based	d financia	l aid ava	ilable to	full-time stu	uden	ts?									
Yes	6															
No	0															
Is nee	ed-based	d financia	l aid ava	ilable to	part-time s	tuder	nts?									
Yes	6															
No	0															
Do yo	u practi	ce need-b	olind adn	nission?												
Yes	•															
No	0															
All fin	ancial ai	id based	on need	?												
Yes	0															
No	6															
	same and for \$ are the dergradune 30 udents 7 and . In small itution distate, institution \$ Provide Education \$ Provide Educat	same acaden and fees cha sharp are the graduate claune 30, 2008 vudents and rec and June 30, as made to studitution d loans Provide the postate, Federal institution, etc. Provide the postate, Federal institution, etc. Report the av Perkins, Fede Education Loa exclude parer sharp are sharp as a sharp	same academic year of and fees charged. \$ are the graduates and dergraduate class who gune 30, 2008 who starte udents and received a brown and June 30, 2008 as made to students who itution d loans Provide the percentage state, Federal Perkins, institution, etc.; exclude Perkins, Federal Staffor Education Loans. NOT Report the average per Perkins, Federal Staffor Education Loans. These exclude parent loans. \$ Broed-based financial Yes No Do you practice need-by yes No All financial aid based of Yes No All financial aid based of Yes No All financial aid based of Yes No No No No No No No No No N	same academic year cited in Hand fees charged. \$ are the graduates and loan type dergraduate class who graduate une 30, 2008 who started at you udents and received a bachelor' 7 and June 30, 2008 In made to students who borrow itution d loans Provide the percentage of the costate, Federal Perkins, Federal institution, etc.; exclude parent Wear	same academic year cited in H3a and Fand fees charged. \$	same academic year cited in H3a and H3b. This gand fees <i>charged</i> . \$ are the graduates and loan types to include and dergraduate class who graduated between July 1, une 30, 2008 who started at your institution as udents and received a bachelor's degree between 7 and June 30, 2008 Is made to students who borrowed while enrolled itution d loans Provide the percentage of the class (defined abovestate, Federal Perkins, Federal Stafford Subsidize institution, etc.; exclude parent loans). Include both where the percentage of the class (defined aboves and	same academic year cited in H3a and H3b. This gross and fees <i>charged</i> . \$ are the graduates and loan types to include and excluder the graduate class who graduated between July 1, une 30, 2008 who started at your institution as udents and received a bachelor's degree between 7 and June 30, 2008 Is made to students who borrowed while enrolled itution d loans Provide the percentage of the class (defined above) wh state, Federal Perkins, Federal Stafford Subsidized and institution, etc.; exclude parent loans). Include both Federal Perkins, Federal Stafford Subsidized and Unsubsidized Education Loans. NOTE: Exclude all institutional, state,	same academic year cited in H3a and H3b. This gross under and fees <i>charged</i> . \$	same academic year cited in H3a and H3b. This gross undergradua and fees <i>charged</i> . \$ are the graduates and loan types to include and exclude in order degraduate class who graduated between July 1, une 30, 2008 who started at your institution as udents and received a bachelor's degree between 7 and June 30, 2008 It is made to students who borrowed while enrolled itution d loans Provide the percentage of the class (defined above) who borrowed state, Federal Perkins, Federal Stafford Subsidized and Unsubsidizinstitution, etc.; exclude parent loans). Include both Federal Direct Simple Williams (defined above) who borrowed Perkins, Federal Stafford Subsidized and Unsubsidized. Include both Education Loans. NOTE: Exclude all institutional, state, private alter williams. We report the average per-borrower cumulative undergraduate indebted specifies, Federal Stafford Subsidized and Unsubsidized. Include both Education Loans. These are listed in line H4a. NOTE: Exclude all inexclude parent loans. \$ Is need-based financial aid available to full-time students? Yes No Is need-based financial aid available to part-time students? Yes No Is need-based financial aid available to part-time students? Yes No Is need-based financial aid available to full-time students? Yes Is need-based financial aid available to full-time students? Yes Is need-based financial aid available to full-time students? Yes Is need-based financial aid available to full-time students? Yes Is need-based financial aid available to full-time students?	same academic year cited in H3a and H3b. This gross undergraduate tuit and fees charged. \$	same academic year cited in H3a and H3b. This gross undergraduate tuition and and fees charged. S are the graduates and loan types to include and exclude in order to fill out CE degraduate class who graduated between July 1, une 30, 2008 who started at your institution as udents and received a bachelor's degree between 7 and June 30, 2008 who started at your institution as udents and received a bachelor's degree between 7 and June 30, 2008 Ins made to students who borrowed while enrolled fitution d loans Provide the percentage of the class (defined above) who borrowed at any time the state, Federal Perkins, Federal Stafford Subsidized and Unsubsidized, private loans institution, etc.; exclude parent loans). Include both Federal Direct Student Loans W Provide the percentage of the class (defined above) who borrowed at any time the state, Federal Stafford Subsidized and Unsubsidized. Include both Federal Direct Student Loans. NOTE: Exclude all institutional, state, private alternative loans: W Report the average per-borrower cumulative undergraduate indebtedness of those succlude parent loans. Report the average per-borrower cumulative undergraduate indebtedness through Perkins, Federal Stafford Subsidized and Unsubsidized. Include both Federal Direct Student Loans. These are listed in line H4a. NOTE: Exclude all institutional, state exclude parent loans. S Report the average per-borrower cumulative undergraduate indebtedness through Perkins, Federal Stafford Subsidized and Unsubsidized. Include both Federal Direct Student Loans. These are listed in line H4a. NOTE: Exclude all institutional, state, private alternative loans. S Report the average per-borrower cumulative undergraduate indebtedness through Perkins, Federal Stafford Subsidized and Unsubsidized. Include both Federal Direct Student Loans. These are listed in line H4a. NOTE: Exclude all institutional, state, private alternative loans. S Report the average per-borrower cumulative undergraduate indebtedness through Perkins, Federal Stafford	same academic year cited in H3a and H3b. This gross undergraduate tuition and requirand fees charged. S are the graduates and loan types to include and exclude in order to fill out CDS H4, une 30, 2008 who started at your institution as udents and received a bachelor's degree between 7 and June 30, 2008 who started at your institution as udents and received a bachelor's degree between 7 and June 30, 2008 Is made to students who borrowed while enrolled flution do loans Provide the percentage of the class (defined above) who borrowed at any time through state, Federal Perkins, Federal Stafford Subsidized and Unsubsidized, private loans the institution, etc.; exclude parent loans). Include both Federal Direct Student Loans and Federal Stafford Subsidized and Unsubsidized. Include both Federal Direct Student the average per-borrower cumulative undergraduate indebtedness of those in life. Report the average per-borrower cumulative undergraduate indebtedness through federal Direct Student Loans. NOTE: Exclude all institutional, state, private alternative loans. These are listed in line H4a. NOTE: Exclude all institutional, state, private loans. S Land Brade Report the average per-borrower cumulative undergraduate indebtedness through federal Direct Student Loans. These are listed in line H4a. NOTE: Exclude all institutional, state, private loans. S Land Brade Report the average per-borrower cumulative undergraduate indebtedness through federal Direct Student Loans. These are listed in line H4a. NOTE: Exclude all institutional, state, private loans. S Land Brade Report the average per-borrower cumulative undergraduate indebtedness through federal Direct Student Loans. These are listed in line H4a. NOTE: Exclude all institutional, state, private loans and particles and the state of the private loans and particles and pa	same academic year cited in H3a and H3b. This gross undergraduate tuition and required fee and fees charged. S are the graduates and loan types to include and exclude in order to fill out CDS H4, H4a, the 30, 2008 who started at your institution as udents and received a bachelor's degree between 7 and June 30, 2008 who started at your institution as udents and received a bachelor's degree between 7 and June 30, 2008 who started at your institution as udents and received a bachelor's degree between 7 and June 30, 2008 Is made to students who borrowed while enrolled itution di loans Provide the percentage of the class (defined above) who borrowed at any time through any lostate, Federal Perkins, Federal Stafford Subsidized and Unsubsidized, private loans that were institution, etc.; exclude parent loans). Include both Federal Direct Student Loans and Federal 9/2 who borrowed at any time through federal 10/2 who between 10/2 who borrowed at any time through federal 10/2 who between 10/2 who borrowed at any time through federal 10/2 who between 10/2 who borrowed at any time through federal 10/2 who between 10/2 who borrowed at any time through federal 10	same academic year cited in H3a and H3b. This gross undergraduate tuition and required fee figurand fees charged. s are the graduates and loan types to include and exclude in order to fill out CDS H4, H4a, H5 are the graduate class who graduated between July 1, use 30, 2008 who started at your institution as udents and received a bachelor's degree between 2 and June 30, 2008 and the students who borrowed while enrolled fitution as udents and received a bachelor's degree between 2 and June 30, 2008 Provide the percentage of the class (defined above) who borrowed at any time through any loan prestate, Federal Perkins, Federal Stafford Subsidized and Unsubsidized, private loans that were cert institution, etc.; exclude parent loans). Include both Federal Direct Student Loans and Federal Fam w Provide the percentage of the class (defined above) who borrowed at any time through federal loan preprints, Federal Stafford Subsidized and Unsubsidized. Include both Federal Direct Student Loans Education Loans. NOTE: Exclude all institutional, state, private alternative loans and parent loans. Report the average per-borrower cumulative undergraduate indebtedness through federal loan preprekrins, Federal Stafford Subsidized and Unsubsidized. Include both Federal Direct Student Loans Education Loans. These are listed in line H4a. NOTE: Exclude all institutional, state, private alternative loans. S Is need-based financial aid available to full-time students? Yes No Do you practice need-blind admission? Yes No All financial aid based on need? Yes No All financial aid based on need?	same academic year cited in H3a and H3b. This gross undergraduate tuition and required fee figure include and fees charged. s are the graduates and loan types to include and exclude in order to fill out CDS H4, H4a, H5 and H5a dergraduate class who graduated between July 1, une 30, 2008 who started at your institution as udents and received a bachelor's degree between 7 and June 30, 2008 s made to students who borrowed while enrolled itution d loans Provide the percentage of the class (defined above) who borrowed at any time through any loan programs state, Federal Perkins, Federal Stafford Subsidized and Unsubsidized, private loans that were certified by institution, etc.; exclude parent loans). Include both Federal Direct Student Loans and Federal Family Ed. W Provide the percentage of the class (defined above) who borrowed at any time through any loan programs institution, etc.; exclude parent loans). Include both Federal Direct Student Loans and Federal Stafford Subsidized and Unsubsidized. Include both Federal Direct Student Loans and Federal Loans. NOTE: Exclude all institutional, state, private alternative loans and parent loans. Report the average per-borrower cumulative undergraduate indebtedness through federal loan programs Perkins, Federal Stafford Subsidized and Unsubsidized. Include both Federal Direct Student Loans and Federal Stafford Subsidized and Unsubsidized. Include both Federal Direct Student Loans and Federal Stafford Subsidized and Unsubsidized. Include both Federal Direct Student Loans and Federal Stafford Subsidized and Unsubsidized. Include both Federal Direct Student Loans and Federal Stafford Subsidized and Unsubsidized. Include both Federal Direct Student Loans and Federal Stafford Subsidized and Unsubsidized. Include both Federal Direct Student Loans and Federal Stafford Subsidized and Unsubsidized Include both Federal Direct Student Loans and Federal Stafford Subsidized and Unsubsidized Include both Federal Direct Student Loans and Federal Federal Federal Federal Federal F	are the graduates and loan types to include and exclude in order to fill out CDS H4, H4a, H5 and H5a. dergraduate class who graduated between July 1, une 30, 2008 who started at your institution as udents and received a bachelor's degree between 7 and June 30, 2008 as made to students who borrowed while enrolled flution d loans Provide the percentage of the class (defined above) who borrowed at any time through any loan programs (institution, etc.; exclude parent loans). Include both Federal Direct Student Loans and Federal Family Education I % Provide the percentage of the class (defined above) who borrowed at any time through any loan programs (institution, etc.; exclude parent loans). Include both Federal Direct Student Loans and Federal Family Education I % Report the average per-borrower cumulative undergraduate indebtedness of those in line H4. \$

Aid to Undergraduate Degree-seeking Nonresident Aliens (Note: Report numbers and dollar amounts for the

Print Survey Page 50 of 60

non-

same academic year checked in item H1.) CDS H6. Indicate your institution's policy regarding institutional grant or scholarship aid for undergraduate, degree-seeking n resident aliens.
Institutional need-based grant or scholarship aid is available.
Institutional non-need-based grant or scholarship aid is available.
Institutional grant and scholarship aid is not available.
If institutional financial aid is available for undergraduate degree-seeking nonresident aliens, provide the number o undergraduate degree-seeking nonresident aliens who were awarded institutional need-based or non-need based aid:
Average dollar amount of institutional financial aid awarded to undergraduate degree-seeking nonresident aliens:
Total dollar amount of institutional financial aid awarded to undergraduate degree-seeking nonresident aliens:
CDS H7. Check all financial aid forms nonresident alien first-year financial aid applicants must submit:
Institution's own financial aid form
CSS/Financial Aid PROFILE
International Student's Financial Aid Application
International Student's Certification of Finances
Other:
Process for First-Year/Freshman Students CDS H8. Check off all financial aid forms domestic first-year (freshman) financial aid applicants must submit: FAFSA
Institution's own financial aid form
CSS/Financial Aid PROFILE
State aid form
Noncustodial PROFILE
Noncustodial (Divorced/Separated) Parent's Statement
Business/Farm Supplement
Other:
If CSS PROFILE is required of some students, please outline policy
CDS H9. Indicate filing dates for first-year (freshman) students:
Does your institution have a deadline for filing required financial aid forms? Yes
No 6

CDS H10. Indicate notification dates for first-year (freshman) students (answer a or b):

Priority date (MM/DD)

Filing deadline (MM/DD)

Print Survey Page 51 of 60

	a. Students notified on o	r about (M	M/DD)				
	b. Students notified on a rolling basis:						
	If b is checked, starting date (MM/DD) 01/25						
CDS H11	Indicate reply dates	iale (IVIIVI/L	01/23				
0001111.	Students must reply by (мм/рр) Г					
	or within the following nu	imber of w	eeks of notification:				
	(The next question is CD						
CDS H14.	Check off criteria used in	_	institutional aid. Check all that apply.				
	Academics	Non-need	Need-based				
	Alumni Affiliation						
	Art	<u> </u>					
	Athletics	▽					
	Job Skills						
	Leadership						
	Minority Status						
	Music/Drama	<u>~</u>					
	Religious Affiliation						
	ROTC						
	State/District Residency						
H14.1.	(Next three questions for Transfer student financial		• •				
	.1. Transfer student financial aid application procedures for Fall 2010 If different from the financial aid application deadlines for freshman applicants, indicate the following deadlines for transfer student applicants:						
	Priority date for filing req	uired finan	ncial aid forms (MM/DD)				
	Deadline for filing required financial aid forms (MM/DD) No deadline for filing required forms (applications processed on a rolling basis):						
	Indicate notification dates for transfer student financial aid applications (answer a or b):						
	a. Students notified on o						
	b. Students notified on a rolling basis						
	If b is checked, starting of	date (MM/E	(00)				
H14.2.	Indicate reply dates:						
	Students must reply by (MM/DD)					
	or within the following nu	ımber of w	eeks of notification:				
H14.3.			rding financial aid for transfer students not covered by the preceding questions. s on aid available to transfer students.				

Print Survey Page 52 of 60

on reducing and/or meeting college costs. stitution has recently implemented any major financial aid policy, program, or initiative to make your more affordable to incoming students such as replacing loans with grants, or waiving costs for families income level please provide details below: which policies your institution has implemented to help students reduce or meet college costs. and/or fee waivers for dult students enior citizens amily members enrolled simultaneously amily of clergy/clergy commitment
stitution has recently implemented any major financial aid policy, program, or initiative to make your n more affordable to incoming students such as replacing loans with grants, or waiving costs for families income level please provide details below: which policies your institution has implemented to help students reduce or meet college costs. and/or fee waivers for dult students enior citizens amily members enrolled simultaneously
and/or fee waivers for dult students enior citizens amily members enrolled simultaneously
and/or fee waivers for dult students enior citizens amily members enrolled simultaneously
amily members enrolled simultaneously
amily of clergy/clergy commitment
nildren of alumni
inority students
nemployed or children of unemployed workers
nployees/families of employees
guarantee plans
uition at time of first enrollment guaranteed to all students for 4 (or 2) years
uition at time of first enrollment guaranteed only to students making advance payment
uition futures or advance payment program for parents of young children
payment plans
redit card payment
epayment discount
ternal finance company
stallment payment
eferred payment
c-study programs available
ghts
or part-time students
eekends
any additional information regarding financial aid policies and procedures.
or e

H19. Use these lines, if you wish, to describe any non-need-based merit scholarship opportunities that you would like prospective freshmen to know about. List the name of the award, amount, basis for selection and number of awards available.

Print Survey Page 53 of 60

I. Instructional Faculty and Class Size

Report the number of instructional faculty members in each category for Fall 2008. Include faculty who are on your institution's payroll on the census date your institution uses for IPEDS/AAUP.

CDS I1. The following definition of full-time instructional faculty is used by the American Association of University Professors (AAUP) in its annual Faculty Compensation Survey (the part time definitions are not used by AAUP). Instructional Faculty is defined as those members of the instructional-research staff whose major regular assignment is instruction, including those with released time for research. Use the chart below to determine inclusions and exclusions:

	Full-time	Part-time
(a) instructional faculty in preclinical and clinical medicine, faculty who are not paid (e.g., those who donate their services or are in the military), or research-only faculty, post-doctoral fellows, or pre-doctoral fellows	Exclude	Include only if they teach one or more non-clinical credit courses
(b) administrative officers with titles such as dean of students, librarian, registrar, coach, and the like, even though they may devote part of their time to classroom instruction and may have faculty status	Exclude	Include if they teach one or more non-clinical credit courses
(c) other administrators/staff who teach one or more non-clinical credit courses even though they do not have faculty status	Exclude	Include
(d) undergraduate or graduate students who assist in the instruction of courses, but have titles such as teaching assistant, teaching fellow, and the like	Exclude	Exclude
(e)faculty on sabbatical or leave with pay	Include	Exclude
(f) faculty on leave without pay	Exclude	Exclude
(g) replacement faculty for faculty on sabbatical leave or leave with pay	Exclude	Include

Full-time instructional faculty: faculty employed on a full-time basis for instruction (including those with released time for research).

Part-time instructional faculty: Adjuncts and other instructors being paid solely for part-time classroom instruction. Also includes full-time faculty teaching less than two semesters, three quarters, two trimesters, or two four-month sessions. Employees who are not considered full-time instructional faculty but who teach one or more non-clinical crec courses may be counted as part-time faculty.

Minority faculty: includes faculty who designate themselves as black, non-Hispanic; American Indian or Alaska Nativo Asian or Pacific Islander; or Hispanic.

Doctorate: includes such degrees as Doctor of Philosophy, Doctor of Education, Doctor of Juridical Science, and Doctor of Public Health in any field such as arts, sciences, education, engineering, business, and public administration **First-professional:** includes the fields of dentistry (DDS or DMD), medicine (MD), optometry (OD), osteopathic medicine (DO), pharmacy (DPharm or BPharm), podiatric medicine (DPM), veterinary medicine (DVM), chiropractic (D or DCM), law (JD) and theological professions (MDiv, MHL).

Terminal master's degree: a master's degree that is considered the highest degree in a field: example, M. Arch (in architecture) and MFA (master of fine arts in art or theater).

	Full-Time	Part-Time
a. Total number of instructional faculty	325	311
b. Total number who are members of minority groups	92	89
c. Total number who are women	174	153
d. Total number who are men	151	158
f. Total number with doctorate, first professional, or other terminal degree	238	

(The next question is CDS I-3.)

CDS I3. Undergraduate Class Size

In the table below, please use the following definitions to report information about the size of classes and class section offered in the Fall 2008 term.

Class Sections: A class section is an organized course offered for credit, identified by discipline and number, meeting at a stated time or times in a classroom or similar setting, and not a subsection such as a laboratory or discussion

Print Survey Page 54 of 60

session. Undergraduate class sections are defined as any sections in which at least one degree-seeking undergraduate student is enrolled for credit. Exclude distance learning classes and noncredit classes and individual instruction such a dissertation or thesis research, music instruction, or one-to-one readings. Exclude students in independent study, cooperative programs, internships, foreign language taped tutor sessions, practicums, and all students in one-on-one classes. Each class section should be counted only once and should not be duplicated because of course catalog cross-listings.

Class Subsections: A class subsection includes any subsection of a course, such as laboratory, recitation, and discussion subsections that are supplementary in nature and are scheduled to meet separately from the lecture portion of the course. Undergraduate subsections are defined as any subsections of courses in which degree-seeking undergraduate students enrolled for credit. As above, exclude noncredit classes and individual instruction such as dissertation or thesis research, music instruction, or one-to-one readings. Each class subsection should be counted only once and should not be duplicated because of cross-listings.

Using the above definitions, please report for each of the following class-size intervals the number of class sections an class subsections offered in Fall 2008. For example, a lecture class with 800 students who met at another time in 40 separate labs with 20 students should be counted once in the "100+" column in the class section column and 40 times under the "20-29" column of the class subsections table.

Number of Class Sections with Undergraduates Enrolled.

Undergraduate Class Size (provide numbers)

	2-9	10-19	20-29	30-39	40-49	50-99	100+	Total
Class Sections	279	680	397	37	6	9	4	1412
Class Sub- sections	488	571	303	49	1	3		1415

J. Degrees Offered and Awarded

CDS J. Disciplinary areas of DEGREES CONFERRED

Degrees conferred between July 1, 2007 and June 30, 2008

For each of the following discipline areas, provide the percentage of diplomas/certificates, associate, and bachelor's degrees awarded. To determine the percentage, use majors, not headcount (e.g., students with one degree but a double major will be represented twice). Calculate the percentage from your institution's IPEDS Completions by using the sum of 1st and 2nd majors for each CIP code as the numerator and the sum of the Grand Total by 1st majors and the Grand Total by 2nd major as the denominator. If you prefer, you can compute the percentages using 1st majors only.

Please note that the only certificate reported in the Degrees Conferred chart below is the certificate below the Associate degree. Any/all other certificates (i.e., Postbachelor's certificate, Post-master's certificate, First professional certificate) should not be reported in this chart.

C=Certificate BELOW the Associate degree; A=Associate; B=Bachelor's

	Diploma/Certificate	Associate degrees	Bachelor's degrees	CIP 2000 Categories to Include
Agriculture				1
Natural resources/environmental science				3
Architecture				4
Area and ethnic studies				5
Communications/journalism			2	9
Communication technologies				10
Computer and information sciences			9	11
Personal and culinary services				12
Education			20	13
Engineering				14

Print Survey Page 55 of 60

Engineering technologies				15
Foreign languages and literature				16
Family and consumer sciences				19
Law/legal studies			2	22
English			1	23
Liberal arts/general studies			14	24
Library sciences				25
Biological/life studies			4	26
Mathematics				27
Military science and technologies				29
Interdisciplinary studies				30
Parks and recreation			1	31
Philosophy and religious studies				38
Theology and religious vocations				39
Physical sciences			1	40
Science technologies				41
Psychology			2	42
Security and protective services				43
Public administration and social services			9	44
Social sciences			2	45
Construction trades				46
Mechanic and repair technologies				47
Precision production				48
Transportation and materials moving				49
Visual and performing arts			2	50
Health professions and related sciences			14	51
Business/marketing			17	52
History				54
Other				
Total	100%	100%	100%	

K. Administrative Officers

K. Administrative Officers

Chief Executive Officer

Office Exc	odiivo Oilloo	"		
Prefix	First	Middle	Last	Suffix
	Linda		Bevilacqua	
Email Ad	dress			
lbevilaco	ua@mail.ba	rrv.edu		

Print Survey Page 56 of 60

Chief Inst	itutional Rese	arch Officer		
Prefix	First	Middle	e Last	Suffix
	Christophe	er	Starra	itt
Email Ad	dress			
cstarratt	@mail.barry.e	edu		
Chief Aca	demic Officer			
Prefix	First	Middle	Last	Suffix
	Linda		Peterson	
Email Ad	dress			
Ipetersor	n@mail.barry.	edu		
Enrollmer	t Manager			
Prefix	First	Middle	Last	Suffix
	Angela		Scott	
Email Ad	dress			
ascott@	mail.barry.edu	ı		
Director, E	SL Program			
Prefix	First	Middle	Last	Suffix
Email Ad	dress			
Public Re	lations Officer	•		
Prefix	First	Middle	Last	Suffix
	drace			
Email Ad	uicoo			

L. List of Majors

The majors below conform to the <u>Classification of Instructional Programs (CIP) 2000</u>. Select the appropriate checkboxes for each major offered by your institution. Do not select more than one name for each major, and do not select a checkbox if only a course or concentration is offered in that subject.

Click on User Guide in upper right-hand corner of page for detailed List of Majors instructions.

Please note that the only certificate reported in the List of Majors is the certificate below the Associate degree. Any/all other certificates (i.e., Postbachelor's certificate, Post-master's certificate, First professional certificate) should not be reported in this chart.

C=Certificate BELOW the Associate degree; A=Associate; B=Bachelor's; M=Master's; D=Doctorate; T=Teaching certificate

Majors 1. Agriculture, Agricultural Operations, and Related Sciences (01.)

Majors 2. Natural Resources and Conservation (03.)

Majors 3. Architecture and Related Services (04.)

Majors 4. Area, Ethnic, Cultural and Gender Studies (05.)

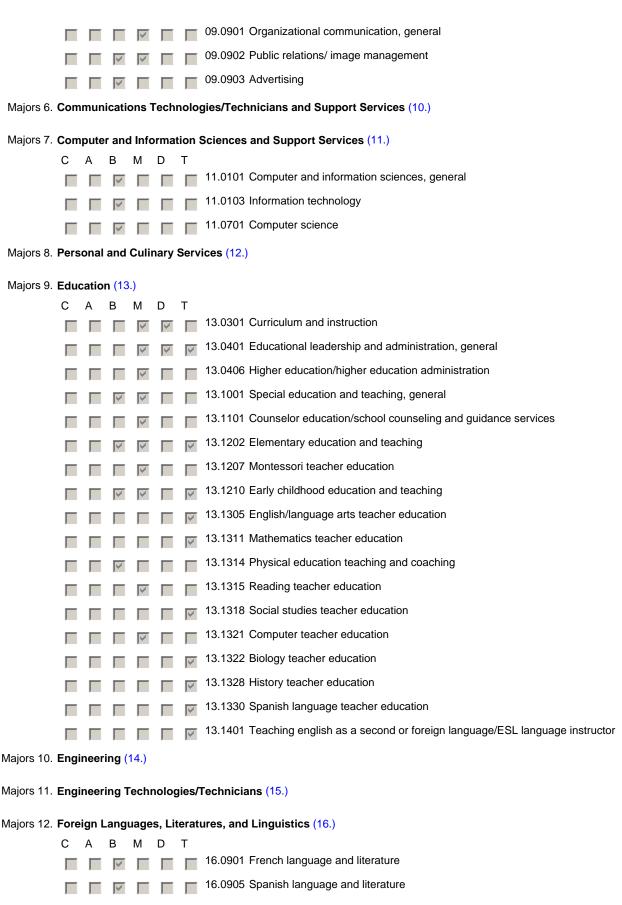
Majors 5. Communications, Journalism, and Related Programs (09.)

C A B M D T

09.0101 Communications/speech/rhetoric

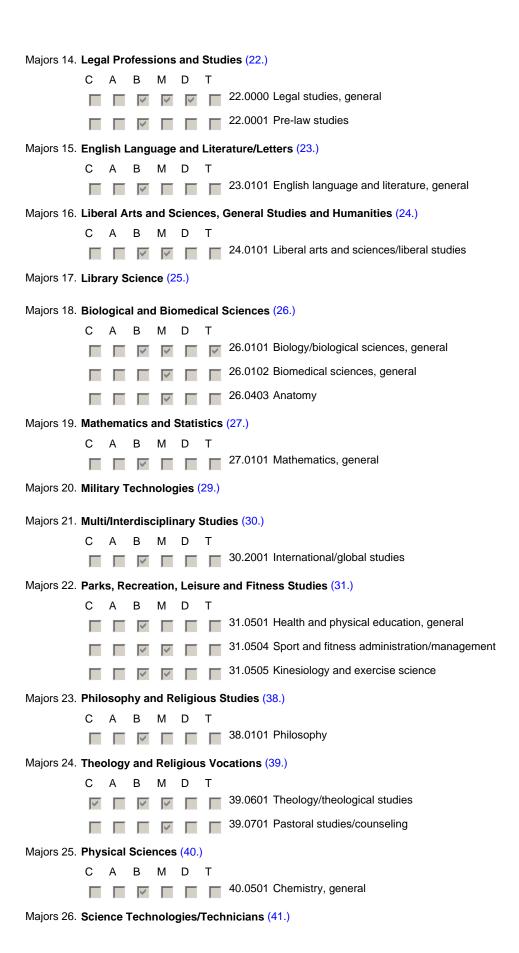
09.0701 Radio and television

Print Survey Page 57 of 60

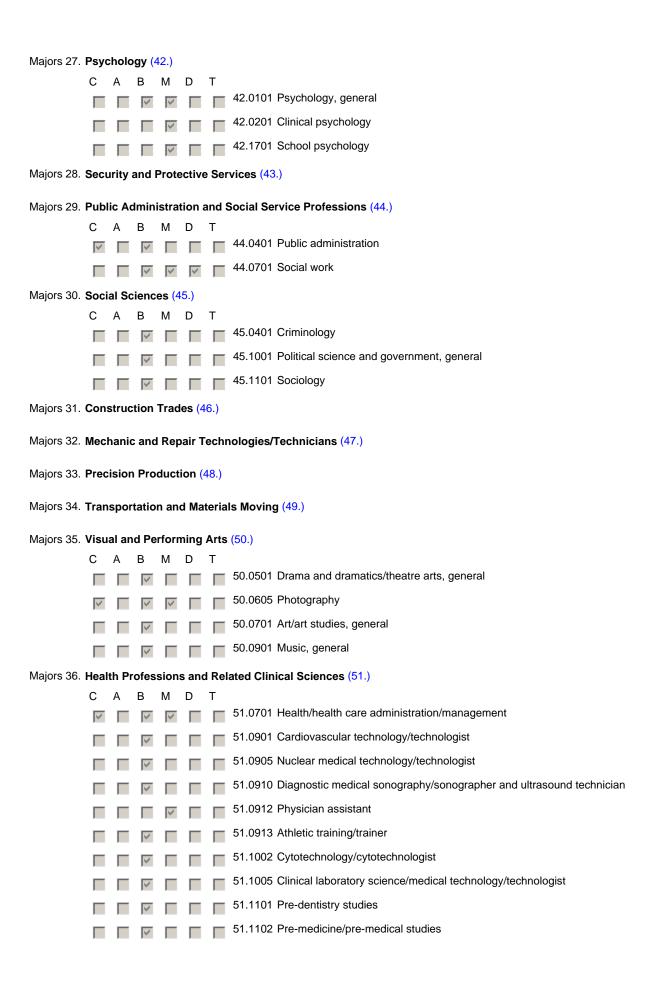


Majors 13. Family and Consumer Sciences/Human Sciences (19.)

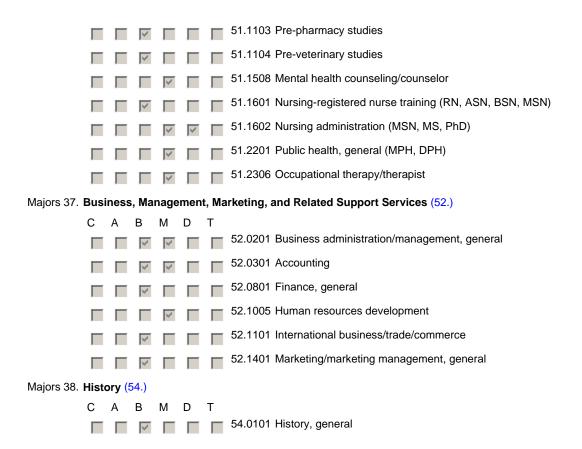
Print Survey Page 58 of 60



Print Survey Page 59 of 60



Print Survey Page 60 of 60



Copyright © 2009 collegeboard.com, Inc.